NTESMO

MSATS Procedure

Principles and obligations for all connection points

Contents

1	Introduction6
	1.1 Purpose and Scope6
	1.2 Definitions and Interpretation6
	1.3 Abbreviations used in the Document6
	1.4 Commencement of Changes6
	1.5 Related AEMO Documents
2	Obligations by Role8
	2.1 General Obligations8
	2.2 Financially Responsible Market Participant9
	2.3 Local Network Service Provider10
	2.4 Metering Data Provider
	2.5 Metering Provider – Category B12
	2.6 Metering Coordinator
	2.7 Retailer of Last Resort (RoLR)
	2.8 Not used in the NT Procedures
	2.9 Not used in the NT Procedures14
	2.10AEMO14
	2.11Embedded Networks
3	MSATS Reports
	3.1 MSATS Reports
4	CATS Codes and Rules for a Change Request
	4.1 Change Reason Code
	4.2 Use of Local Retailer (LR)/Embedded Network Local Retailer (ENLR) within this Procedure 20
	4.3 Jurisdiction Codes
	4.4 Objection Codes and Rules
	4.5 NMI Classification
	4.6 End User Classification
	4.7 Status Codes
	4.8 Metering Installation Type Codes
	4.9 Read Type Code
	4.10Not used in the NT Procedures28
	4.11Not used in the NT Procedures28
	4.12Embedded Network Codes and Rules
5	Guidelines for managing Concurrent Retail Transfers30
	5.1 Definition of Concurrent Retail Transfers
6	Change Retailer – Change Requests30

	6.1 Change Retailer30	
	6.2 Error Corrections	
7	Reverse – Change Requests	
•	7.1 Reverse – SMALL NMIs	
8	Provide Data – Change Requests	
0	8.1 Provide Actual Change Date	
9	Create NMI – Change Requests	
3	9.1 Create NMI — Change Requests	
	9.2 Create Child NMI 48	
	9.3 Not used in the NT Procedures	
	9.4 Not used in the NT Procedures	
10	Not used in the NT Procedures	
11	Create and maintain metering – change requests54	
	11.1Create Metering Installation Details	
	11.2Exchange of Metering Information	
	11.3Change Metering Installation Details	
	11.4Not used in the NT Procedures	
	11.5Not used in the NT Procedures	
	11.6Change Network Tariff Code	
12	Not used in the NT Procedures67	
13	Maintain NMI – Change Requests	
	13.1Update Next Scheduled Read Date	
	13.2 Backdate NMI	
	13.3Change NMI	
	13.4Change NMI – Customer Classification Code77	
	13.5Not used in the NT Procedures79	
	13.6Change NMI Embedded Network – Child79	
	13.7Change Parent Name	
	13.8Change Defect Information	
14	Change Role – Change Requests86	
	14.1Change LNSP	
	14.2Change MDP	
	14.3Change MC91	
	14.4Change ENLR – Child NMI	
	14.5Change ROLR	
	14.6Change MPB or MPC or Both	
	14.7Change Multiple Roles	

15	Not used in the NT Procedures	104
16	AEMO Only – Change Requests	105
	16.1AEMO-Initiated Standing Data Updates	105
	16.2Change Role, TNI or DLF CODE – Bulk Change Tool (BCT)	108
17	Access to CATS Standing Data	112
	17.1Introduction	112
	17.2Participant	112
	Request a NMI Discovery Search	113

Version release history

Version	Date	Comments
1.0	2 October 2023	Initial NT procedure based on NEM version 5.3
1.1	1 September 2024	Change of effective date only
1.2	1 September 2024	NT procedure based on NEM version 5.7
1.5	1 December 2025	NT procedure based on NEM version 7.1

Prepared by:	NT Electricity System & Market Operator	
Version:	1.5	
Effective date:	1 December 2025	
Status:	Final	
Approved for distribution and	Approved for distribution and use by:	
Approved by:	Simon Middleton	
Title:	Senior Manager Electricity Market and Reform	
Date:	18 July 2025	

1 Introduction

1.1 Purpose and Scope

These are the Market Settlements and Transfer Solution (MSATS) Procedures Principles and Obligations for all Connection Pointsmade under clause S7A.1.3 of the Northern Territory National Electricity Rules (NT NER) (Rules).

These Procedures have effect only for the purposes set out in the NT NER. The NT NER prevails over these Procedures to the extent of any inconsistency.

1.2 Definitions and Interpretation

The Communications Guideline:

- a. is incorporated into and forms part of these Procedures; and
- b. should be read in conjunction with these Procedures.

The NT Procedures are based on the equivalent MSATS and B2B procedure documents from the National Electricity Market (NEM). To maintain document alignment where a section or element of the NEM MSATS and B2B procedures is not used in the NT procedures this has been replaced with the phrase 'Not used in the NT Procedures' rather than that section or element be deleted from the NT Procedures.

1.3 Abbreviations used in the Document

The following abbreviations are specific to this document and are related to the :"Objection Rules" and "Change Request Status Notification Rules" tables for each Change Request:

Abbreviation	Meaning
N	New Role
С	Current Role

1.4 Commencement of Changes

Changes to these Procedures will take effect at 00:00 hours Central Standard Time on the day of effect after notice has been given to Participants of the changes.

1.5 Related AEMO Documents

Title	Location
CATS Hints and Tips	https://www.aemo.com.au/energy-systems/electricity/national-electricity-market-operations/retail-and-metering/market-settlement-and-transfer-solutions-msats
Guide to MSATS B2B	https://www.aemo.com.au/energy-systems/electricity/national-electricity-market-operations/retail-and-metering/market-settlement-and-transfer-solutions-msats
Guide to MSATS Web portal	https://www.aemo.com.au/energy-systems/electricity/national-electricity-market-operations/retail-and-metering/market-settlement-and-transfer-solutions-msats
Introduction to MSATS	https://www.aemo.com.au/energy-systems/electricity/national-electricity-market- operations/retail-and-metering/market-settlement-and-transfer-solutions- msats
NMI Allocation Procedure	https://www.powerwater.com.au/_data/assets/pdf_file/0018/5742/Approved-NMIAllocation- Procedure.pdf
Communications Guidelines	www.ntesmo.com.au/library/procedures
Standing Data for MSATS	www.ntesmo.com.au/library/procedures

2 Obligations by Role

2.1 General Obligations

- a. Participants must select the most applicable Transaction Type Code or Change Request Code for their proposed transaction.
- b. A Participant must not seek access through MSATS to the data pertaining to a NMI unless it has, or had, a known and commercial relationship with the NMI except when conducting a NMI Discovery Search 1, 2 or 3.
- A Participant must not use a facility provided in MSATS for a purpose other than allowed by these Procedures.
- d. A Participant must not enter an Actual End Date into MSATS unless it has a known and commercial relationship with the *NMI* to which the Actual End Date refers.

e. A Participant:

- i. must not raise an Objection Code, unless the Objection is fair and reasonable;
- ii. must produce evidence to NTESMO to substantiate the raising of an Objection Code as fair and reasonable, within one business day of a request by NTESMO to produce such evidence; and
- iii. must produce evidence to NTESMO otherwise to demonstrate compliance with the requirements of these Procedures, within five business days of a request by NTESMO to produce such evidence. A Participant may object to a Change Request by using an Objection Code and adhering to Objection Rules
- f. .A Participant may object to a Change Request by using an Objection Code and adhering to Objection
- g. Participants must ensure that the transfer of a *NMI* from one Financially Responsible Market Participant (FRMP) to another FRMP is not delayed.
- h. Participants must ensure that CATS Standing Data is kept current and relevant for all the NMIs for which they are responsible.
- i. Unless a different timeframe is specified in these Procedures, a Participant must update the CATS Standing Data, for all NMIs for which they are responsible, within 10 business days of being advised by a Participant or becoming aware that the CATS Standing Data is no longer current or relevant.
- j. Participants may request reports from MSATS for the *NMIs* with which it has a relationship.
- k. Participants must consider and action as necessary within two business days any requests from Participants that have been incorrectly assigned Roles.
- A Participant must notify other impacted Participants within five business days of becoming aware that CATS Standing Data related to a NMI is incorrect, and the Participants must cooperate with each other to facilitate the correction of the CATS Standing Data.

2.2 Financially Responsible Market Participant

The New FRMP must:

- a. Ensure that the Metering Coordinator (MC) in MSATS reflects the appointment of the MC at the *connection point* in accordance with the NT NER.
- b. Ensure that an Initial MC is only nominated as a New MC, on a CR10XX, where they are already the Current MC.
- c. Initiate a Change Request for the transfer of a *NMI* in accordance with the applicable Timeframe Rules, ensuring a customer transfer is raised no later than one *business day* following either:
 - i. for a prospective customer transfer, the day of obtaining Explicit Informed Consent to commence the customer transfer; or
 - ii. for a retrospective customer transfer, the end of the relevant cooling-off period.
- d. Manage the transfer process if there are any matters that require attention in regard to the *NMI*, either from the operation of MSATS or from events that are external to its operation.
- e. Adopt the Role of Embedded Network Local Retailer (ENLR) for *child connection points* where they are the FRMP of the Parent NMI.
- f. Ensure that any Pending retail transfers are withdrawn within 210 days of the lodgement of the Change Request.
- g. Withdraw a Change Request as soon as practicable, and within two *business days*, of being aware that the transfer cannot occur.
- h. Ensure that for a site with a BASIC meter a change request is only raised with a read type code of SP (Special Read)

The Current FRMP must:

- Be responsible for settlement in respect of a NMI until the actual date of the NMI transfer to a New FRMP or until the NMI is classified as 'extinct'.
- Remain the Current FRMP and be responsible for all End User billing up to the actual date of change of financial responsibility to the New FRMP as notified by MSATS.
- k. Consider and action as necessary within two *business days* any requests from incorrectly assigned Participants to correct the Participant allocation in MSATS.
- I. Not used in the NT Procedures .
- m. Not used in the NT Procedures .
- n. Provide or update, respectively, an End User's Customer Classification Code, within five business days of:
 - i. the Current FRMP becoming aware that the value in MSATS is not populated or is incorrect; or
 - ii. the NMI Status Code becoming 'A' in MSATS, where the Customer Classification Code has changed.
- o. Update or provide the Customer Classification Code as per the following:

- i. for an End User at a NMI where the Customer Classification Code has changed, within five business days of any New contract with an End User at that connection point;
- ii. within five business days of becoming aware of a change to the Customer Classification Code; and
- iii. within five business days of an End User Transfer Change Request being Completed, where the Customer Classification Code has changed.
- p. Not used in the NT Procedures
- q. Not used in the NT Procedures.
- r. Not used in the NT Procedures

2.3 **Local Network Service Provider**

The New Local Network Service Provider (LNSP) must:

Initiate a Create NMI Change Request within two business days of a request by a FRMP, or of the mandatory information required by the Change Request becoming available, whichever is the later.

When creating a NMI populate the LR field with GLOPOOL.

Consider and action as necessary within two business days any requests from incorrectly assigned Participants to correct a Create NMI Change Request in MSATS.

The Current (LNSP) must:

Allocate a NMI and NMI Checksum for each connection point in accordance with the NT NMI Procedures and clause 7A.11.1 of the NT NER.

Not used in the NT Procedures .

Update the Customer Threshold Code within five business days of becoming aware that the existing Customer Threshold Code is incorrect for NMIs with a Customer Classification Code of 'BUSINESS' and a NMI Status Code of 'A'. or 'D'.

Update or remove, as required, the Customer Threshold Code for a NMI within five business days of the Customer Classification Code being changed to 'RESIDENTIAL'.

Provide Distribution Loss Factor (DLF) Codes and values to AEMO for the initial population of the DLF Code

Update NMI Status Code to 'D' within five business days of the connection point being de-energised by the LNSP. The Proposed Change Date shall be the day after the de-energisation for an Interval Metered connection point or the day of the de-energisation for an Accumulation Metered connection point.

Update the NMI Status Code to 'A' (Active) within five business days of the connection point being reenergised by the LNSP. The Proposed Change Date shall be the day the connection point is re-energised.

Update the NMI Status Code to 'X' (Extinct) within five business days of becoming aware of the abolition of the connection point. The Proposed Change Date shall be the day after the connection point was removed for an Interval Metered connection point or the day of the removal for an Accumulation Metered connection point.

Ensure that Network Tariff details for each *NMI* in its area are stored in the Network Tariff Code field at the Register ID level.

Correct the network tariff code or engage with the current FRMP to confirm an appropriate network tariff code where the LNSP considers the network tariff code is inappropriate for the site in MSATS.

Subject to any applicable Jurisdictional restrictions, use reasonable endeavours to provide *NMI* and NMI Checksum (other than when this is available via a NMI Discovery Search) to the New FRMP within one *business day* of a follow-up request for this information from the New FRMP for a Site identified in the request by reference to any of the following:

- i. a unique meter identifier held by the LNSP;
- ii. a street address; or
- iii. the Delivery Point Identifier (DPID).

Subject to any applicable Jurisdictional restrictions, provide *NMI Standing Data* (other than data available via a NMI Discovery Search or the MSATS C7 report) to the New FRMP within two *business days* of a request from the New FRMP for a Site identified in the request by reference to the *NMI* and NMI Checksum.

Consider and action as necessary within two *business days* any requests from incorrectly assigned Participants to correct a Create NMI Change Request in MSATS.

Consider and action as necessary within two *business days* any requests from other Participants to correct erroneous *NMI Standing Data*.

Allocate a name to the Parent NMI and provide the name to AEMO.

For the field Shared Fuse Arragement always populate the field with N as this field is not used in the NT.

Not used in the NT Procedures

Not used in the NT Procedures. The Current LNSP may:

Update the Customer Threshold Code for NMIs with a Customer Classification Code of 'RESIDENTIAL'.

2.4 Metering Data Provider

An MDP must:

- a. Use reasonable endeavours to provide *metering data* to the relevant *Registered Participants*, in accordance with the agreed NT Service Level Procedure.
- b. Use reasonable endeavours to provide Historical Data to the Current FRMP within two *business days* of a request for this information from the Current FRMP. Historical Data is for a period of up to 12 months or otherwise as defined by the relevant Jurisdiction.
- c. Not used in the NT Procedures
- d. Not used in the NT Procedures
- e. Not used in the NT Procedures
- f. Not uesd in the NT Procedures

- g. Not used in the NT Procedures The New MDP must:
- h. Provide the Actual Change Date to MSATS for Change Requests for which it receives a Data Request for an Actual Change Date. If a manual Meter Reading has been done, the Actual Change Date must be the date of the Meter Reading. If more than one meter exists for the NMI, all meters should be read on the date of the Actual Change Date that is being provided.
- i. Provide CATS Standing Data (other than NMI data access information) to the New FRMP within two business days of a request for this information from the New FRMP.
- j. For metering installation types 1-4 and 4A, upon receiving a request from an MPB, provide the NMI suffix information applicable to the metering installation within two business days.

The Current MDP must:

- k. Provide metering data, in accordance with the NT NER, for both the period before and the period after
- I. Provide the Actual Change Date to MSATS for Change Requests for which it receives a Data Request for an Actual Change Date. If a manual Meter Reading has been done, the Actual Change Date must be the date of the manual Meter Reading. If more than one meter exists for the NMI, all meters should be read on the date of the Actual Change Date that is being provided.
- m. Where a Data Request has not been received or the Proposed Date does not align with an actual read date, for Metering Data Types of Manually Read, then a substituted reading must be provided upon completion of a retail transfer in accordance with the NT Service Level Procedure.
- n. Not used in the NT Procedures
- o. Not used in the NT Procedures
- p. Not used in the NT Procedures
- q. For metering installations that are manually read, update the Next Scheduled Reading Date (NSRD) within two business days of a meter being read.
- r. For metering installation types 1-4 and 4A, upon receiving a request from an MPB, provide the NMI suffix information applicable to the metering installation within two business days.
- s. Not used in the NT Procedures.
- t. Not used in the NT Procedures.

2.5 **Metering Provider – Category B**

A Metering Provider (known as a MPB through these procedures) must:

- a. Where an Metering Provider is to update an Interval Meter Register Status Code to 'D' (Remotely Deenergised) for a connection point that is remotely de-energised, the Proposed Change Date must be the day after the connection point is de-energised.
- b. Where an Metering Provider is to update an Interval Meter Register Status Code for Interval Meter to 'C' (Current) for a connection point that is remotely re-energised, the Proposed Change Date must be the day on which the connection point is re-energised.

The New Metering Provider must:

- c. For metering installation types 1-4 and 4A, contact the MDP and agree the NMI suffix information prior to updating MSATS with all Meter Register data.
- d. Upon the installation or re-configuration of the *metering installation*, update MSATS with all Meter Register data, as agreed with the MDP within five *business days* of becoming the Metering Provider
- e. Provide to the MC and the Current LNSP any additional technical information regarding the *metering installation* within five *business days* of becoming the Current Metering Provider.

The Current Metering Provider must:

- f. Provide to the Current LNSP any Meter Register data regarding the *metering installation* that is not recorded in MSATS within two *business days* of request.
- g. Provide additional metering installation details to MSATS within two business days of receiving a Data Request.
- h. Consider and action as necessary any request to correct erroneous details relating to the Meter Register and Register Identifier Status Code within five *business days* of notification.
- i. Upon the configuration of the *metering installation*, update MSATS with all Meter Register data, as agreed with the MDP within five *business days* of performing a metering configuration change.
- j. Update the Meter Register Status Code within 5 *business days* of a change in *meter* register conditions, including the remote de-energisation and remote re-energisation.
- k. Not used in the NT Procedures
- I. Not used in the NT Procedures
- m. Where a site has a prepaid meter populate the Meter Use field with 'PREPAID'.

2.6 Metering Coordinator

An MC must:

- a. Appoint an MDP to provide metering data services, and provide the FRMP with the name of that MDP, and ensure that metering data services are provided in accordance with the NT NER and the procedures authorised under the NT NER.
- b. Appoint an MP for the provision, installation and maintenance of the *metering installation*, and ensure that the *metering installation* is provided, installed and maintained in accordance with the NT NER and the procedures authorised under the NT NER.

The New MC must:

c. Ensure that the Roles nominated in a Change Request are correct. Any errors or omissions must be notified to the initiator of the Change Request within two *business days* of the error or omission being identified.

- d. Ensure that the metering installation meets all requirements prescribed in the NT National Electricity Rules and the NT Electricity Retail Supply Code in accordance with the NMI classification before transfer of the customer.
- e. Ensure that the Meter Reading is available in relation to the Actual Change Date.
- f. Ensure that the final Meter Reading is obtained in relation to a change of a relevant component of a metering installation.
- g. Ensure that all metering data is provided to the Current LNSP, the Current LR, the Current MDP and the Current FRMP, from which the NMI was transferred to enable the continuity of billing up until the actual transfer date or abolishment date.
- h. Ensure that the metering installation and the communication facilities to the metering installation are in place and remain in place.

The Current MC must:

- i. Ensure that CATS Standing Data (other than NMI data access information) is provided to the New FRMP within two business days of a request for this information from the New FRMP.
- Ensure that any Meter Register data regarding the metering installation that is not recorded in MSATS is provided to the LNSP within five business days of request.
- k. Not used in the NT Procedures
- I. Not used in the NT Procedures
- m. Update the Defect Flag, Defect Type and Originating MC fields within 5 business days of receiving notification of the defect from the MP.
- n. Ensure that any legacy meter replaced with a COMMS or MRAM meter, which had a defect recorded at the site in MSATS, has the Defect Flag, Defect Type and Originating MC information cleared.

2.7 **Retailer of Last Resort (RoLR)**

As the RoLR for a RoLR Event is determined and appointed by the Utilities Commission, the ROLR Role in MSATS is for indicative purposes only (refer to section 13.6).

Not used in the NT Procedures 2.8

2.9 Not used in the NT Procedures

2.10 **AEMO**

AEMO must:

- a. Not used in the NT Procedures.
- b. Enter the DLF Codes provided by an LNSP into MSATS within two business days of receipt.
- c. Maintain changes to codes and rules in MSATS in accordance with the NT MSATS Procedures. AEMO must correct any discrepancies as soon as practicable once identified.
- d. Use the Bulk Change Tool (BCT) to transfer to the nominated RoLR the CATS Standing Data for all connection points associated with a Current FRMP that has been suspended from operating in the market
- e. Populate MSATS with the Embedded Network Code that had been provided to AEMO by the LNSP within two *business days* of receipt.
- f. Maintain the Transmission Node Identity (TNI Code and TNI Code 2) records in MSATS.
- g. Not used in the NT Procedures.
- h. Not used in the NT Procedures.
- i. Not used in the NT Procedures.
- j. Not used in the NT Procedures.
- k. Not used in the NT Procedures
- I. Not used in the NT Procedures
- m. Where required to Object to a Change Request, use the most appropriate Objection Code. If there is no Objection Code that describes the reason for the Objection, AEMO must use the BLOCK Objection Code.
- n. Where a NMI is classified in conjunction with a Participant registration process and the LNSP has no role
 in the classification of the site, AEMO will update the NMI Classification Code if it believes it is clearly
 incorrect.
- o. Populate and maintain the Delivery Point Identifier (DPID) and the Geocoded National Address File Point Identifier (GNAF PID) records in MSATS where applicable.
- p. Not used in the NT procedures
- q. Not used in the NT Procedures
- r. Set the Defect Flag, Defect Type, Originating MC fields to Null, when a CR 3004/3005 or CR 3090/3091 is raised, where a legacy meter, which had a defect at the site, has been replaced by a COMMS or MRAM meter.

AEMO may:

s. Cancel/withdraw any incomplete Change Request that is a CR6800 if it exceeds 730 days from the date of initiation, and all the other incomplete Change Request types if they exceed 220 days from the date of initiation. Note: An automatic nightly MSATS process is used to cancel/withdraw all dormant Change Requests.

2.11 **Embedded Networks**

The LNSP must, for each child connection point:

- a. Allocate a set/range of NMIs for the embedded network.
- b. Initiate a Create NMI Change Request within two business days of a request by a FRMP, or of the mandatory data required by the Change Request becoming available, whichever is the later.
- c. Consider and action as necessary within two business days any requests from incorrectly assigned Participants to correct a Create NMI Change Request in MSATS.
- d. Manage the distribution of NMIs.
- e. Allocate a name to the Parent NMI and provide the name to AEMO (note: this only applies in situations where a Child NMI is also a Parent NMI of another embedded network and AEMO needs to create an embedded network name in MSATS).
- f. Allocate an existing Embedded Network Code of a Parent NMI to each Child NMI.
- When creating a NMI populate the LR field with the FRMP of the Parent NMI. The LNSP must, for each child connection point:
- h. Allocate a NMI and NMI Checksum.
- i. Not used in the NT Procedures
- j. Update the Customer Threshold Code within five business days of becoming aware that the existing Customer Threshold Code is incorrect for NMIs with a Customer Classification Code of 'BUSINESS' and a NMI Status Code of 'A', or 'D'.
- k. Update or remove, as required, the Customer Threshold Code for a NMI within five business days of the Customer Classification Code being changed to 'RESIDENTIAL'.
- Enter the DLF Code for each child connection point within its embedded network, and ensure all Child NMIs attached to an embedded network have the same DLF Code, and that this DLF Code is the Parent NMI's DLF Code unless a Site specific DLF has been approved.
- m. Enter the TNI Code for each child connection point within its embedded network, and ensure all Child NMIs attached to an embedded network have the same TNI Code and that this TNI Code is the Parent NMI's TNI Code.
- n. Update Child NMI Status Code to 'D' within five business days of the child connection point being deenergised. The Proposed Change Date shall be the day after the de-energisation for an Interval Metered child connection point or the day of the de-energisation for an Accumulation Metered child connection point.
- o. Update the Child NMI Status Code to 'A' within five business of the child connection point being reenergised. The Proposed Change Date shall be the day the child connection point is re-energised.
- p. Update the Child NMI Status Code to 'X' within five business days of becoming aware of the abolition of the child connection point. The Proposed Change Date shall be the day after the child connection point was removed for an Interval Metered child connection point or the day of the removal for an Accumulation Metered child connection point.

- q. Update Child NMI Status Code to 'N' (Off Market NMI) within five business days of the connection point no longer being settled in the NTEM.
- r. Update Child NMI Status Code from 'N' to 'A' within five business days of the connection point becoming
- s. Ensure that Network Tariff details for each *NMI* in its area are stored in the Network Tariff Code field at the Register ID level.
- t. Provide the *NMI* and NMI Checksum (other than when this is available via a NMI Discovery Search 1) to the New FRMP within one *business day* of a request from the New FRMP, where the New FRMP uses any of the following information to identify the Site:
 - i. a unique meter identifier;
 - ii. a street address; or
 - iii. the DPID.

If a computer search by the LNSP does not produce a unique match for the information provided by the *retailer*, the LNSP must provide the *retailer* with any computer matches achieved up to a maximum of 99.

- u. Provide NMI Standing Data (other than data available via a NMI Discovery Search or the MSATS C7 report) to the New FRMP within two business days of a request from the New FRMP for the Site identified in the request by reference to the NMI and NMI Checksum.
- v. Consider and action any requests from incorrectly assigned Participants to correct a Create NMI Change Request in MSATS within two *business days* of receiving the request.
- w. Consider and action any requests from other Participants to correct erroneous *NMI Standing Data* within two *business days* of receiving the request.

The Current LNSP may, for child connection points:

x. Update the Customer Threshold Code for *NMIs* with a Customer Classification Code of 'RESIDENTIAL'.

MSATS Reports 3

3.1 **MSATS Reports**

The following reports are available to Participants from MSATS.

Table 3-A MSATS Reports

Report Name	Description
CATS C1	Data Replication Resynchronisation Report
CATS C3	NMI Change Request Report
CATS C4	NMI Master Report
CATS C7	New Participant Data Access Report
CATS C9	NMI Count Report
CATS C12	Report ROLR NMI Count

CATS Codes and Rules for a Change 4 **Request**

4.1 **Change Reason Code**

- a. A Change Request carries with it a set of CATS Standing Data items. The set of data items will vary with the transaction selected by the Participant initiating the Change Request. Each transaction has a Change Reason Code. The Change Reason Codes govern the population of data in a Change Request.
- b. For each Change Reason Code, the following parameters are defined:
 - i. The Participants permitted to initiate a Change Request.
 - ii. The data items that can be populated in the Change Request.
 - iii. The data that must already be present in MSATS before the Change Request can be Completed.
 - iv. Whether another Participant must supply the exact date of the change (i.e. is the MDP required to supply the date of the Actual Meter Reading to Complete the Change Request).
 - v. The date range window.
 - vi. The Objection Logging Period.
 - vii. The Objection Clearing Period.
 - The Roles that will be notified of a Change Request, and at what stages in the Change Request that they will be notified.
 - ix. The Participants who can Object to Change Request and the basis for Objection.

- c. For any Change Reason Code, some elements are defined globally (i.e. they apply in all Jurisdictions) while others are defined separately for each Jurisdiction.
- d. Within certain Change Reason Codes, the Participant must provide data items associated with address information as:
 - i. mandatory information, which includes locality (which has the same meaning as 'suburb'), state and postcode.
- $e. \ \ The \ Change \ Reason \ Codes \ and \ a \ brief \ description \ of \ each \ are \ provided \ in \ Table \ 4-A.$

Table 4-A -Change Reason Codes

Event	CR	Description	Initiating Participant
	1000, 1010	Change Retailer	New FRMP
	1020(1)	Change Retailer –Long Term/Error (not SMALL)	New FRMP
Change	1023	New NMI – Update/Correct FRMP on Greenfield Site (SMALL NMI only)	New FRMP
Retailer	1025	Transferred in error (SMALL NMI only)	New FRMP
	1029	Other Error Corrections (SMALL NMI only)	New FRMP
	1030, 1040	Change Retailer – Move-In	New FRMP
	1071	Other Error Corrections (NT NMI only)	New FRMP
_	1060	Cooled Off (SMALL NMI only)	Current FRMP
Reverse	1061	Not used in the NT Procedures	
Provide Data	1500	Provide Actual Change Date	New and Current MDP
	2000, 2001	Create NMI Details	New LNSP
Create NMI	2020, 2021	Create NMI Details – Child	New LNSP
	2500, 2501	Not used in the NT Procedures	
	2520, 2521	Not used in the NT Procedures	
	3000, 3001	Create metering installation details	Current MPB
	3004, 3005	Exchange of Metering Information	Current MPB
Create and	3050, 3051	Change metering installation details	Current MPB
Maintain Metering	3080, 3081	Not used in the NT Procedures	
· ·	3090, 3091	Not used in the NT Procedures	
	3100, 3101	Change Network Tariff Code	Current LNSP
	4000, 4001	Not used in the NT Procedures	
Create and Maintain	4004, 4005 ⁽³⁾	Not used in the NT Procedures	
Datastream	4050, 4051 ⁽³⁾	Not used in the NT Procedures	
	∮ 06	Not used in the NT Procedures	
	5050, 5051	Change NMI Details	Current LNSP
	5001	Backdate NMI Start Date	AEMO or LNSP
	5021	Backdate NMI Start Date – Child	Current LNSP
Maintain NMI	5054, 5055	Change NMI Details – Customer Classification Code	Current FRMP
	5056, 5057	Not used in the NT Procedures	
	5060, 5061	Change NMI Details – Child	Current LNSP
	5070, 5071	Update Next Scheduled Read Date	Current MDP
		· · · · · · · · · · · · · · · · · · ·	· · · · · · · · · · · · · · · · · · ·

Event	CR	Description	Initiating Participant
	5080, 5081	Change Parent Name	Current LNSP
-	5100, 5101	Change NMI Details (AEMO only)	AEMO
	6100, 6110	Change LNSP	New LNSP
-	6200, 6210	Change MDP	Current FRMP or Current MC
·-	6300, 6301	Change MC	New MC or Current FRMP
Change Role	6421	Change LR – Child NMI	New LR
	6500, 6501	Change RoLR	New RoLR
- -	6700, 6701	Change MP	Current MC
	6800, 6801	Change Multiple Roles	Current FRMP or Current MC
Auto	ECLR	Not used in the NT Procedures	
Change Role – System	EPFR	Not used in the NT Procedures	
	5110,5111	Not used in the NT Procedures	AEMO
· -	2100.2101	Not used in the NT Procedures	AEMO
AEMO Only	BCxx	Invoke Bulk Change Process	AEMO
· -	ROLR	Invoke Retailer of Last Resort	AEMO

Note (1): "not SMALL NMI" means LARGE, WHOLESAL DIRS, TIRS, DGENRATR, INTERCON, GENERATR, BULK, NREG, DWHOLSAL, XBOUNDRY or SAMPLE NMIS.

Use of Local Retailer (LR)/Embedded Network 4.2 Local Retailer (ENLR) within this Procedure

The Local Retailer (LR) field can specify either the LR or the ENLR.

Where the Change Request is associated with an embedded network, the ENLR (as the specified LR) will receive Change Request Status Notifications. Objection Rules may also apply allowing the ENLR (as the specified LR) to lodge an objection.

For all other Change Requests the LR field in both the Objection Rules and Change Request Status Notifications Rules tables will not be populated.

4.3 **Jurisdiction Codes**

- a. The Jurisdiction Codes defined in Table 4-B identifies the Jurisdiction in which a NMI is situated.
- b. The Jurisdiction Code is used to apply Jurisdiction-based business rules.

Table 4-B Jurisdiction Codes

Code	Description
ACT	Australian Capital Territory
ALL	All Jurisdictions
NEM	National Electricity Market

Note (2): A single Change Request using these Change Reason Codes may be populated with multiple Meter Serial IDs. Note (3): A single Change Request using these Change Reason Codes may be populated with multiple NMI suffixes.

Code	Description
NSW	New South Wales
NT	Northern Territory
QLD	Queensland
SA	South Australia
TAS	Tasmania
VIC	Victoria

4.4 Objection Codes and Rules

- a. A Participant can Object to a Change Request only on:
 - i. The basis of the Objection Codes defined in Table 4-C; and
 - ii. the condition that the Participant is able to produce evidence to NTESMO to substantiate the raising of an Objection Code as fair and reasonable, within one business day of a request by NTESMO to produce such evidence.

Table 4-C Objection Codes

Code	Description
BADDATA	Used by a Participant to confirm that the standing data in the change request or the NMI Master Record is incorrect (e.g. Meter Serial ID). If the Participant role is incorrect; use NOTRESP.
BADMETER	Used by the MDP for change retailer requests, where the Read Type Code is not compatible with the method for collecting <i>metering data</i> at the <i>metering installation</i> .
BADPARTY	Used by the MC when the MDP, MPB, or MPC nominated on a change of retailer request or change of role is incorrect as they are not the party appointed by the MC, or do not have the capability or capacity to operate in the Role proposed.
	The Current MC may use BADPARTY Objection Code to object to the change of the MC for SMALL NMIs in NT
BASICMET	Used in the NT where a customer transfer has been initiated for a site with a BASIC meter and no corresponding service order to exchange the meter to an interval meter for the site has been recieved.
BLOCK	AEMO Objection to the transaction either at the request of a Jurisdiction or for operational reasons.
CONTRACT	Not used in the NT Procedures
CRCODE	Can be used if the Change Reason Code being used does not apply to the NMI concerned.
DATEBAD	Used by the Current FRMP, or MDP for retrospective change of <i>retailer</i> or change of role requests where one or both of the Proposed Change Date, or Actual End Date is incorrect.

Code	Description
DECLINED	Can only be used by:
	(1) an Initial MC registered with NTESMO, which has been appointed in respect of a connection point, if either:
	(a) this Initial MC has notified a retailer at the connection point of a metering installation malfunction which has occurred to a metering installation
	(b) a metering installation is no longer a metering installation type 5 or 6 in respect of which an Initial MC is able to provide services; or
	(c) the MP and MDP for a connection point in MSATS are not accredited to provide services in respect of a metering installation type 5 or 6; or
	(2) a Participant other than an Initial MC who does not wish to perform the Role for which it is nominated in the Change Request.
NOACC (1)	Used where no access can be obtained to the <i>metering installation</i> to perform the manual collection of <i>metering data</i> required to facilitate a transfer of FRMP, or Meter Churn.
NOTAPRD	Used by the LNSP where a Participant is not accredited or authorised to operate within the LNSP area, most typically applying to the Role of MP.
NOTAWARE	Used by the Current FRMP when no communication has been received from the New FRMP confirming that an error correction transaction will be processed.
NOTPRUD	Not used in the NT Procedures
NOTRANS	Used by the Current FRMP and only applies to retrospective change of <i>retailer</i> requests. A check of records shows no previous change of <i>retailer</i> request exists for the error correction change of <i>retailer</i> .
NOTRESP	Not responsible for <i>NMI</i> in the identified Role. For
	use by:
	 a nominated Participant to Object on the basis that they are not responsible in the Role in which they are nominated.
	an Initial MC where they have been nominated as the new MC for a Greenfield site for which they are not accredited to provide services.
RETRO	Participant does not agree to a Retrospective Change.

Note (1): Objections for "NOACC" are not subject to Objection Logging Periods or Objection Clearing Periods. A valid Actual Change Date being entered against a Change Request with an Objection of "NOACC" will withdraw any "NOACC" Objections.

NMI Classification 4.5

- a. The NMI Classification Codes 'LARGE' and 'SMALL' are used in these Procedures. They are parameters for defining Change Reason Codes, application timeframes and Objection Rules
- b. The NMI Classification Codes "LARGE" and "SMALL" are used in the MSATS Procedures to describe the customer consumption thresholds in the relevant Jurisdictions for the purposes of metering in the NTEM and are complemented by the Customer Classification Codes 'BUSINESS' and 'RESIDENTIAL', as noted in Table 4-E, for consistency with the Rules
- c. The NMI Classification Codes 'LARGE' and 'SMALL' are based on the total annual load of the NMI as per Table 4-D.

Table 4-D NMI Classification Codes

Code	Description ⁽²⁾	Jurisdiction
BULK	Not used in the NT Procedures	-

Code	Description ⁽²⁾ Jurisdiction	
DGENRATR	Not used in the NT procedures	All
DIRS	Not used in the NT Procedures	All
DWHOLSAL	Not used in the NT Procedures	-
EPROFILE	Not used in the NT Procedures	-
GENERATR	Connection point associated with a generating system classified as a Market Generator by NTESMO. This NMI Classification is to be assigned by NTESMO.	All
INTERCON	Not used in the NT Procedures	-
LARGE (1)	Business >=750 MWh Customer	Northern Territory
	Residential >=160 MWh Customer	Northern Territory
NCONUML	Not used in the NT Procedures -	
SAMPLE	Not used in the NT Procedures -	
NREG	Not used in the NT Procedures	
SMALL (1)	Business <750 MWh Customer	Northern Territory
	Residential <160 MWh Customer	Northern Territory
NREG	Not used in the NT Procedures -	
TIRS	Not used in the NT Procedures	All
WHOLESAL	Not used in the NT Procedures	All
XBOUNDRY	Not used in the NT Procedures -	

Note (1): These NMI Classification Codes: are used in the CATS Procedures; describe the customer consumption thresholds in the relevant Jurisdictions, for the purposes of metering in the NEM; are complemented by the Customer Classification Codes 'BUSINESS' and 'RESIDENTIAL', as noted in Table 4-E.

Note (2): See relevant Jurisdictional regulation for full details.

4.6 End User Classification

4.6.1 Customer Classification Code

a. The Customer Classification Code relates to an End User, or previous End User, at a single *connection point* to which the *NMI* applies.

Table 4-E Customer Classification Codes

Code	Description1
BUSINESS	The End User has identified that the primary use of the connection point is for business purposes.

¹ Note (1): See relevant Jurisdictional regulation for full details.

NTESMO

4.6.2 **Customer Threshold Code**

- a. The Customer Threshold Code is mandatory for all NMIs with a NMI Status Code of 'A' or 'D', and a Customer Classification Code of 'BUSINESS'.
- b. The Customer Threshold Codes are specified in Table 4-F.

Table 4-F Customer Threshold Codes

Customer Threshold Code	Description
LOW	Consumption is less than 40MWh per annum
MEDIUM	Consumption is between 40MWH – 100MWH per annum
HIGH	Consumption is greater than 100MWH per annum.

4.7 **Status Codes**

4.7.1 **NMI Status Codes**

- a. The NMI Status Codes are used to determine if a NMI can be used for a retail transfer.
- b. The NMI Status Code 'X' is the only status that does not allow *NMI* transfers between *retailers*.

Table 4-G NMI Status Codes

Code	Name of code	Description of code
Α	Active NMI	Applies when a NMI is energised.
D	Not energised NMI	Applies when the NMI exists in MSATS and the connection point is de-energised.
х	Extinct NMI	Applies when:
		the network connection has been permanently removed from the connection point
		the $\emph{embedded}$ $\emph{network}$ $\emph{connection}$ has been permanently removed from the \emph{child} $\emph{connection}$ $\emph{point};$, or
		the connection point has been moved from an LNSP's network to an embedded network or vice versa.
		, or; Under this condition the existing NMI will not be reallocated to any other connection point in the future.
		A NMI with this status can never be transferred.
G	Greenfield Site NMI	Applies to a Site that has never been energised. The connection point may require further Site works to be undertaken and will also require energisation. Once the NMI Status Code is changed from 'G', it cannot revert to 'G'.
N	Off Market Child NMI	Applies when a child connection point is no longer settled in the NTEM

4.7.2 **Not used in the NT Procedures**

4.7.3 **Meter Register Status Codes**

- a. The Meter Register Status Codes denote the status of the *meter* in MSATS.
- b. The only Meter Register Status Codes are 'C', 'R', and 'D' as defined in Table 4-H.

Table 4-H Meter Register Status Codes

Code	Name of code	Description of code
С	Current	Applies when the Meter Register is current and not disconnected.
R	Removed	Applies when the Meter Register associated with the NMI is removed.
D	Remotely disconnected	Applies when the Meter Register is disconnected

4.7.4 **Register Identifier Status Codes**

- a. The Register Identifier Status Code indicates if a Meter Register is active.
- b. The Register Identifier Status Codes are C and R and are defined in Table 4-I.

Table 4-I Register Identifier Status Codes

Code	Name	Description
С	Current	Applies when a Meter Register at the NMI is current, i.e. connected to a connection point.
R	Removed	Applies when a Meter Register at the NMI is removed, i.e. not connected to a connection point.

4.8 **Metering Installation Type Codes**

a. The Metering Installation Type Codes defined in Table 4-J identifies the type of *metering installation*

Table 4-J Metering Installation Type Codes

Code	Description	
BASIC	Accumulation Meter – Type 6	
COMMS1	Interval Meter with communications – Type 1	
COMMS2	Interval Meter with communications – Type 2	
COMMS3	Interval Meter with communications – Type 3	
COMMS4	Interval Meter with communications – Type 4	
COMMS4C	CT connected metering installation that meets the NT NER S7A.5.3 functionality requirements	
COMMS4D	Whole current metering installation that meets the NT NER S7A.5.3 functionality requirements	

Code	Description	
MRAM	small customer metering installation – Type 4A	
MRIM	Manually Read Interval Meter – Type 5	
NCONUML	Not used in the NT Procedures	
PROF	Not used in the NT Procedures	
SAMPLE	Not used in the NT Procedures	
UMCP	Unmetered Supply – Type 7	
VICAMI	Not used in the NT Procedures	

4.8.1 Not used in the NT Procedures

4.9 Read Type Code

- a. The Read Type Code is a direction to the MDP that either:
 - i. a specified Meter Reading is to be used to facilitate the transfer or
 - ii. that no Meter Reading is required.
- b. The Read Type Codes are specified in Table 4-K.

Table 4-K Read Type Codes

Code	Name of code	Description of code
EI	Existing Remotely-Read Interval Meter	Advice from the New FRMP to the MDP that there is an existing Remotely Read Interval Meter at the connection point.
GR	Greenfield NMI	Used when the NMI being transferred is a greenfield connection point and has never had a metering installation physically installed at the connection point and the NMI Status is 'G'.
PR	Previous Read Date	Advice from the New FRMP to the MDP that the transfer is to occur on a previous Meter Reading. The previous Meter Reading must have been determined by MSATS, and have a Quality Flag of 'A' or 'F'. Only for a CR1040 or CR1071
RR	Read Required	Not used in the NT Procedures
SP	Special Read	Advice from the New FRMP to the Current MDP that a B2B Service Order is being provided to arrange for a physical site visit to undertake a reading to facilitate an End User transfer, upon receipt of the relevant ServiceOrderRequest from the New FRMP.
		Must be used in the NT where a site has a Basic Meter requiring exchange to an interval meter for completion of the customer transfer.
UM	Unmetered Connection Point	Used when the NMI being transferred is an unmetered connection point.

c. The combinations of Read Type Codes, Metering Installation Type Codes and Change Reason Codes that can be valid, are specified in Table 4-L.

Table 4-L Vaid Combinations of Read Type Codes, Metering Data Type and Change Reason Codes

CR Code		1000		1010 1030			1040, 102 (except 1		1071 (NT Jur only)	All	
Mete Type	ering Data *	Manually Read	Remotely Read	Manually Read	Manually Read	Remotely Read	Manually Read	Remotely Read	Not Applicable	ALL	UMCP
EI	Existing Interval Meter	No	Yes	No	No	Yes	No	Yes	No	Yes	No
GR	Greenfield NMI	No	No	No	No	No	No	No	Yes	No	No
PR	Previous Read Date	-	-	-	-	-	Yes	-	-	Yes	-
RR	Read Required	-	-	-	-	-	-	-	-	No	-
SP	Special Read	Yes	No	No	Yes	Yes	No	No	No	No	No
UM	Unmetered Connection Pt	No	No	No	No	No	No	No	No	No	Yes

Note: 102X refers to 1020, 1025 and 1029.

Note: No meter reading is required for CR Code 1023

4.10 Not used in the NT Procedures

4.11 Not used in the NT Procedures

4.12 Embedded Network Codes and Rules

- a. MSATS requires each *embedded network* to be given a name, which is to be a code of up to 10 characters.
- b. The LNSP must generate and provide the Embedded Network Code to AEMO:
 - i. the first character of the Embedded Network Code is to be the first character of the Jurisdiction in which the *embedded network* is located.
 - ii. the second character of the Embedded Network Code is to be a character chosen to represent the LNSP in whose *distribution network* the *embedded network* is *connected*.

- iii. the LNSP must liaise with the owner of the embedded network to determine the other characters of the Embedded Network Code as per the Embedded Network Code structure specified by AEMO²; and
- iv. the LNSP must provide the Embedded Network Code to AEMO within five business days from the time it receives the request from the embedded network owner or the LNSP acting on behalf of the embedded network owner where the site is:
 - · A greenfield site
 - a Brownfield Site that for all intents and purposes has been set up as an embedded network but all consumers were purchasing energy from the embedded network owner; and
 - a Brownfield Site that may require network infrastructure changes.
- c. The LNSP must provide to AEMO the following when providing the Embedded Network Code:
 - i. description of the embedded network (up to 50 characters long).
 - ii. locality, postcode and state of the embedded network.
 - iii. start date of the embedded network.
 - iv. DLF Code of the Parent NMI3; and
 - v. TNI Code of the Parent NMI4.
- d. The LNSP at the parent connection point must allocate the Embedded Network Code to the Parent NMI within two business days from the later of:
 - i. being notified by AEMO that the Embedded Network Code has been created in MSATS; or
 - ii. the mandatory information required by the Create NMI Change Request becoming available if the Parent NMI has not been created.
- e. The LNSP must allocate the Embedded Network Code to the Child NMI which is the same as the Embedded Network Code of the Parent NMI.
- f. Within five business days of being appointed as the LNSP for an embedded network, the LNSP must provide AEMO with the following:
 - i. Date of the nomination.
 - ii. LNSP Participant ID.
 - iii. Not used in the NT Procedures
 - iv. Embedded Network Code.
 - v. Parent NMI.
 - vi. Address of the Parent NMI.

5 Guidelines for managing Concurrent Retail Transfers

5.1 Definition of Concurrent Retail Transfers

- a. Concurrent retail transfers are those where there is more than one change of *retailer* for a particular *NMI* at the same time in MSATS.
- b. There are two types of concurrent retail transfers in MSATS:
 - Type 1 is a concurrent retail transfer where the same FRMP has submitted more than one change of retailer Change Request for the one NMI; or
 - ii. Type 2 is a concurrent retail transfer request where more than one FRMP has submitted a change of retailer Change Request for one NMI.

c. MSATS:

- i. will identify Type 1 and Type 2 concurrent retail transfers, respectively, as well as the FRMPs that have Initiated these relevant Change Requests;
- ii. will Reject the newly submitted Change Request, sending a notification detailing the reason for the Rejection; and
- iii. may Cancel the existing Change Request appropriately.

6 Change Retailer – Change Requests

6.1 Change Retailer

6.1.1 Application [1000 1010 1030 1040]

Change Reason Code	Description
1000 – Change Retailer	The date of transfer is on a: Prospective Day – a date as nominated by the new FRMP for a Meter Reading, actual or substituted metering data, as defined by the Read Type Code. Applies to all Metering Data Types. Retrospective Day – a date as nominated by the new FRMP. The Metering Data Type must be Remotely Read.
1010 – Change Retailer (SMALL/Retrospective only)	Not used in the NT Procedures
1030 – Change Retailer – Move-In	The date of transfer (move-in) is on a Prospective Day.
1040 – Change Retailer – Move-In – Retrospective	The date of transfer (move-in) would be on a Retrospective Day.

6.1.2 **Conditions Precedent**

- a. The NMI already exists in MSATS5.
- b. The NMI Classification Code is SMALL or LARGE.
- c. A change of retailer role can only be initiated by a New FRMP.
- d. Not used in the NT Procedures

6.1.3 **FRMP Requirements**

The New FRMP:

- a. Must confirm that the NMI is valid for the connection point;
- b. Must provide the following information within the Change Request:

Change Reason Code	Participant Transaction ID	NMI and NMI Checksum
Its Participant ID	Proposed Change Date	Read Type Code

- c. May withdraw a change of retailer transaction request at any time prior to the transfer being Completed; and
- d. Not used in the NT Procedures

The New FRMP for NMI Classifications SMALL and LARGE:

- a. Not used in the NT Procedures.
- b. Must withdraw the transfer request, if advised by the Current MDP that a Meter Reading cannot be obtained in response to a Read Type Code for SP;

6.1.4 **MDP Requirements**

The MDP must for NMI Classifications SMALL and LARGE:

- a. On receipt of a Data Request, initiate a Change Request to provide the Actual Change Date within two days of the Meter Reading.
 - where the MDP has failed to take a Meter Reading for a Special Read, the MDP must advise the New FRMP of the failure within two business days of the Special Read Date.
- b. Where a Data Request is not received and once the transfer has been completed, if the transfer requires a Substitute Reading, prepare the Substitute Reading and submit this to MSATS as the Meter Reading related to the Actual Change Date.
- c. Once the transfer has Completed, set up the NMI suffix(s) so that they become active on the Actual Change Date if this data is not already provided or has changed

NTESMO

⁵ If it doesn't, the *retailer* should refer to section 8.1 and seek LNSP action to establish a *NMI*.

d. If the change request is raised for a site with a BASIC meter and there is no corresponding service order to exchange the meter to an interval meter then the MDP must raise a objection of BASICMET to the change request.

6.1.5 **MC Requirements**

The MC must ensure MDP, MPC and MPB roles are correct and if not raise appropriate Change Request to update them. Refer to section 13 for Change Requests relating to Role Changes.

6.1.6 **Timeframe Rules**

When preparing a Change Request the New FRMP must choose, for the identified Change Reason Codes, a Proposed Change Date that lies between the Prospective Period and Retrospective Period, as shown in Table 6-A.

Table 6-A Timeframe Rules

CR 1000 – Change Retailer			
Objection Logging Period (business days)	Objection Clearing Period (business days)	Retrospective Period (business days)	Prospective Period (business days)
0	0	10	65
CR 1010 – Not used in the NT F	Procedures		
Objection Logging Period (business days)	Objection Clearing Period (business days)	Retrospective Period (business days)	Prospective Period (business days)
-	-	-	-
CR 1030 – Change Retailer – M	ove-In		
Objection Logging Period (business days)	Objection Clearing Period (business days)	Retrospective Period (business days)	Prospective Period (business days)
0	0	0	65
CR 1040 – Change Retailer – M	ove-In – Retrospective		
Objection Logging Period (business days)	Objection Clearing Period (business days)	Retrospective Period (business days)	Prospective Period (business days)
1	20	10	0

6.1.7 **Objection Rules**

The 'Yes' Roles specified in Table 6-B may Object using the Objection Codes indicated against their Roles within the Objection Logging Period specified in Table 6-A.

Table 6-B Objection Rules

CR 1000 - Change Retailer

Objection Code	NMI Class	Jur'n	Jur'n FRMP		MP LR		MDP	MDP MPB			RoLR		RP	RP		LNSP	
Coue			N	С	N	С	N	С	N	С	N	С	N	С	N	С	
NOACC	SMALL	ALL	-	-	-	-	-	Yes	-	-	-	-	-	-	-	-	
BASICMET	ALL	NT	-	-	-	-	-	Yes	-	-	-	-	-	-	-	-	

CR 1030 – Change Retailer – Move-In

Objection Code	NMI Class	Jur'n	FRM	FRMP LR			MDF	MDP MPB		RoLF	RoLR		RP		LNSP	
Couc	Class		N	С	N	С	N	С	N	С	N	С	N	С	N	С
NOACC	SMALL	ALL	-	-	-	-	-	Yes	-	-	-	-	-	-	-	-
BASICMET	ALL	NT	-	-	-	-	-	Yes	-	-	-	-	-	-	-	-

CR 1040 - Change Retailer - Move-In - Retrospective

Objection	NMI	Jur'n	FRIV	IP	LR		MDF	,	MPB		RoLF	₹	RP		LNSF	,
Code	Class		N	С	N	С	N	С	N	С	N	С	N	С	N	С
DATEBAD	ALL	ALL	-	-	-	-	-	Yes	-	-	-	-	-	-	-	-
NOACC	SMALL	ALL	-	-	-	-	•	Yes	-	-	-	-	-	-	-	-
BASICMET	ALL	NT	-	-	-	-	-	Yes	-	-	-	-	-	-	-	-

^{**} N = New Role, C = Current Role.

6.1.8 Change Request Status Notification Rules

The Change Request Status Notification Rules for the Change Reason Codes identified in section $\underline{6.1.1}$ are specified in $\underline{\text{Table 6-C.}}$

Table 6-C Change Request Status Notification Rules**

CR 1000 – Change Retailer CR 1010 – Change Retailer

CR 1030 – Change Retailer – Move-In

CR 1040 – Change Retailer – Move-In – Retrospective PARTICIPANT ROLE – Receives Notification of Change

Status Change	FRMF	,	LR		LNSP		MDP		МРВ		RoLR	:	RP		DRS	SP (N/A)
	N	С	N	С	N	С	N	С	N	С	N	С	N	С		
CANCELLED	Yes		-	-	-			Yes			-	-			-	-
COMPLETED	Yes	Yes	-	-	-	Yes		Yes		Yes	-	-	Yes	Yes	-	-
OBJECTED	Yes		-	-	-			Yes			-	-			-	-
PENDING	Yes		-	-	-			Yes			-	-			-	-
REJECTED	Yes		-	-	-			Yes	-	-	-	-			-	-
REQUESTED	Yes		-	-	-			Yes			-	-	·		-	-

^{**} N = New Role, C = Current Role.Error Corrections

6.2 **Error Corrections**

6.2.1 Application [1020 1023 1025 1029 1071]

Change Reason Code	Description
1020 – Change Retailer – Retrospective – Long Term/Error (Not SMALL ⁶)	The date of transfer could be a date agreed between the Current FRMP and New FRMP (a Retrospective Day) where the actual transfer date was in error.
1023 – New NMI – Update/Correct FRMP on Greenfield Site (SMALL only)	Used where the LNSP has nominated an incorrect retailer on a newly created NMI or a FRMP other than the FRMP who requested the Allocate NMI requests the supply to be connected.
1025 – Transferred in Error (SMALL only)	Used where the Current FRMP transferred the NMI in error and requests the New Retailer to transfer it back. A wrong NMI was selected by the Current FRMP to transfer.
1029 – Other Error Corrections (SMALL only)	Used to correct errors caused by Participant process or systems issues; for example, late processing of contractual paperwork by initiating Participant. These must be reasons other than those covered by other error correction CR's.
1071 - Error Correction for the NT Jurisdiction Only	Used to correct errors caused by Participant process or systems issues within the NT Jurisdiction.

6.2.2 **Conditions Precedent**

- a. The NMI exists in MSATS.7
- b. The NMI Classification Code is SMALL or LARGE.
- c. A change of retailer role can only be initiated by a New FRMP.

FRMP Requirements 6.2.3

The New FRMP:

- a. Must confirm that the NMI is a valid NMI for the connection point;
- b. Must confirm that the NMI is a greenfield site and has never had a metering installation installed at the connection point (applies to CR1023).
- c. Must provide the following information within the Change Request:

Change Reason Code	Participant Transaction ID	NMI and NMI Checksum
Its Participant ID	Proposed Change Date	Read Type Code

- d. Must Nominate itself as the New FRMP.
- e. Not used in the NT Procedures

NTESMO

^{6 &}quot;not SMALL" refers to LARGE, WHOLESAL, INTERCON, GENERATR or SAMPLE NMIs.
7 If the NMI does not already exist in MSATS, the retailer should refer to section 8.1 "Create NMI" and seek LNSP action to establish the NMI.

f. May populate the Change Request with:

ial End Date	

g. May withdraw a change of *retailer* transaction request at any time until the transfer is completed.

6.2.4 MDP Requirements

Once the transfer has Completed, the MDP must set up the NMI suffix(s) so that they become active on the Actual Change Date if this data is not already provided or has changed except when a Greenfield site is transferred using a CR 1023.

6.2.5 MC Requirements

The MC must ensure MDP, MPC and MPB roles are correct and if not raise appropriate Change Request to update. Refer to section 13 for Change Request types for Role Changes.

6.2.6 Timeframe Rules

When preparing a Change Request, the New FRMP must choose, for the identified Change Reason Codes, a Proposed Change Date that lies between the Prospective Period and Retrospective Period, as shown in the Table 6-D.

Table 6-D Timeframe Rules

CR 1020 – Change Retailer Retrospective – Long Term/Error (not SMALL) CR 1023 – New NMI – Update/Correct FRMP on Greenfield Site

CR 1025 - Transferred in error

CR 1029 – Other error corrections (SMALL only)

CR 1071 – Error Correction for the NT Jurisdiction only

Objection Logging Period (business days)	Objection Clearing Period (business days)	Retrospective Period (business days)	Prospective Period (business days)
1	20	130	0

6.2.7 **Objection Rules**

The 'Yes' Roles specified in Table 6-E may Object using the Objection Codes indicated against their Roles within the Objection Logging Period specified in Table 6-D.

Table 6-E Objection Rules"

CR 1020 – Change Retailer – Retrospective - Long Term/Error (not SMALL)

Objection Code	NMI	Jur'n	FRM	IP	LR		MDF	,	МРВ		RoLF	R	RP		LNSF	,
Code	Class		N	С	N	С	N	С	N	С	N	С	N	С	N	С
DATEBAD	LARGE	ALL	-	-	-	-	-		-	-	-	-	-	-	-	-
RETRO	LARGE	ALL	-	Yes	-	-	-	-	-	-	-	-	-	-	-	-

CR 1023 – New NMI –Update/Correct FRMP on Greenfield Site

Objection	NMI	Jur'n	FRIV	IP	LR		MDI	•	MPE	;	RoLF	₹	RP		LNSF	,
Code	Class		N	С	N	С	N	С	N	С	N	С	N	С	N	С
CRCODE	SMALL	ALL	-	Yes	-	-	-	-	-	-	-	-	-	-	-	-
DATEBAD	SMALL	ALL	-	Yes	-	-	-	-	-	-	-	-	-	-	-	-
DECLINED	SMALL	ALL	-	-	-	-	-	-	-	-	-	-	Yes	-	-	-
NOTAPRD	SMALL	ALL	-	-	-	-	-	-	-	-	-	-	-	-	-	Yes
NOTRESP	SMALL	ALL	-	-	-	-	-	-	-	-	-	-	Yes	-	-	-

CR 1025 – Transferred in Error

Objection Code	NMI Class	Jur'n	FRIV	1P	LR		MDF	•	MPB		RoLF	t	RP		LNSF	,
code	Class		N	С	N	С	N	С	N	С	N	С	N	С	N	С
BADMETER	SMALL	ALL	-	-	-	-	-	Yes			-			-	-	-
CRCODE	SMALL	ALL	-	Yes	-	-	-	-			-			-	-	-
DATEBAD	SMALL	ALL	-	Yes	-	-	-	Yes			-			-	-	-

Objection Code	NMI Class	Jur'n	FRM	IP	LR		MDI	•	MPE	3	RoLF	₹	RP		LNSF	,
Code	Class		N	С	N	С	N	С	N	С	N	С	N	С	N	С
DECLINED	SMALL	ALL	-	-	-	-	-	-	-	-	-	-	Yes	-	-	-
NOTAPRD	SMALL	ALL	-	-	-	-	-	-	-	-	-	-	-	-	-	Yes
NOTAWARE	SMALL	ALL	-	Yes	-	-	-	-	-	-	-	-	-	-	-	-
NOTRANS	SMALL	ALL	-	Yes	-	-	-	-	-	-	-	-	-	-	-	-

CR 1029 - Other Error Corrections (SMALL only)

Objection	NMI	Jur'n	FRIV	IP	LR		MDF	,	МРВ		RoLF	R	RP		LNSP	,
Code	Class		N	С	N	С	N	С	N	С	N	С	N	С	N	С
BADMETER	SMALL	ALL	-	-	-	-	-	Yes	-	-	-	-	-	-	-	-
BADPARTY	SMALL	ALL	-	-	-	-	-	-	-	-	-	-	Yes	Yes	-	-
DATEBAD	SMALL	ALL	-	Yes	-	-	-	Yes	-	-	-	-	-	Yes	-	-
DECLINED	SMALL	ALL	-	-	-	-	-	Yes	-	-	-	-	Yes	-	-	-
NOTAPRD	SMALL	ALL	-	-	-	-	-	-	-	-	-	-	-	-	-	Yes
RETRO	SMALL	ALL	-	Yes	-	-	-	-	-	-	-	-	-	-	-	-

CR 1071 - Error Correction for the NT Jurisdiction only

Objection	NMI	Jur'n	FRIV	1P	LR		MDF	•	МРВ	;	RoLF	R	RP		LNSP	
Code	Class		N	С	N	С	N	С	N	С	N	С	N	С	N	С
BADMETER	SMALL	NT	-	-	-	-	-	Yes	-	-	-	-	-	-	-	-
BADPARTY	SMALL	NT	-	-	-	-	-	-	-	-	-	-	Yes	Yes	-	-
DATEBAD	SMALL	NT	-	Yes	-	-	-	Yes	-	-	-	-	-	Yes	-	-
DECLINED	SMALL	NT	-	-	-	-	-	Yes	-	-	-	-	Yes	-	-	-
NOTAPRD	SMALL	NT	-	-	-	-	-	-	-	-	-	-	-	-	-	Yes
RETRO	SMALL	NT	-	Yes	-	-	-	-	-	-	-	-	-	-	-	-

^{**} N = New Role, C = Current Role.

6.2.8 **Change Request Status Notification Rules**

The Change Request Status Notification Rules are specified in Table 6-F

Table 6-F Change Request Status Notification Rules

CR 1020 – Change Retailer – Retrospective – Long Term/Error (not SMALL)

CR 1023 - New NMI - Update/Correct FRMP on Greenfield Site

CR 1025 - Transferred in Error

CR 1029 – Other Error Corrections (SMALL only)

CR 1071 - Error Correction for the NT Jurisdiction only

PARTICIPANT ROLE – Receives Notification of Change

Status Change	FRMI	•	LR		LNSP		MDP		МРВ		RoLR		RP	
	N	С	N	С	N	С	N	С	N	С	N	С	N	С
CANCELLED	Yes	Yes	-	-	-	Yes	-	Yes	-	-	-	-	Yes	Yes
COMPLETED	Yes	Yes	-	-	-	Yes	-	Yes	-	Yes	-	-	Yes	Yes
OBJECTED	Yes	Yes	-	-	-	Yes	-	Yes	-	-	-	-	Yes	Yes
PENDING	Yes	Yes	-	-	-	Yes	-	Yes	-	-	-	-	Yes	Yes
REJECTED	Yes	Yes	-	-	-	Yes	-	Yes	-	-	-	-	Yes	Yes
REQUESTED	Yes	Yes	-	-	-	Yes	-	Yes	-	-	-	-	Yes	Yes

^{**} N = New Role, C = Current Role.

Reverse – Change Requests 7

7.1 **Reverse – SMALL NMIs**

7.1.1 **Application 1060, 1061**

Change Reason Code	Description
1060 – Reverse Retailer – Cooling Off	The reversal of a transfer where the End User has enacted their right to cool off.
1061 – Reverse Retailer – Debt Objection	Not used in the NT Procedures.

7.1.2 **Conditions Precedent**

- a. The NMI already exists in MSATS.
- b. The NMI Classification Code is SMALL.
- c. For CR1060:
 - i. an existing retail transfer has completed prior to the cooling off period ending; and
 - ii. the reversal must be able to be processed before the cooling off period ends.

7.1.3 Not used in the NT Procedures

7.1.4 **Initiating Roles**

A reversal of retailer role can only be initiated:

- a. For a CR1060 by a Current FRMP.
- b. Not used in the NT Procedures.

7.1.5 **FRMP Requirements**

The initiating FRMP:

- a. Must confirm that the NMI is valid for the connection point.
- b. Must provide the following information with the Change Request:

Change Reason Code	Participant transaction ID	NMI and NMI Checksum
Its Participant ID	Related Change Request ID	Proposed Change Date

c. May align the Proposed Change Date⁸ to the Current Date or the Actual Change Date of the initial Change Request.

NTESMO

[®]Note: A date is required for transaction validity. May be any date. However the transaction will operate on the actual date of the transaction being reversed, not the date in the proposed date field.

d. May withdraw a reversal of retailer transaction request at any time prior to the reversal being Completed.

7.1.6 **Timeframe Rules**

- a. The Proposed Change Date of the reversal CR being initiated, will be determined by MSATS based on the Actual Change Date of the CR that is the object of the reversal.
- b. When preparing a Change Request reversal the initiating FRMP must ensure the Actual Change Date of the CR that is the object of the reversal is not greater than the period shown in Table 7-A.

Table 7-A Timeframe Rules

CR 1060 – Reverse Retailer	- Cooling Off		
Objection Logging Period (business days)	Objection Clearing Period (business days)	Retrospective Period (business days)	Prospective Period (business days)
0	0	75	0
CR 1061 – Not used in the N	T Procedures		
Objection Logging Period (business days)	Objection Clearing Period (business days)	Retrospective Period (business days)	Prospective Period (business days)
-	-	-	-

7.1.7 **Objection Rules**

Objections are not permitted.

7.1.8 **Change Request Status Notification Rules**

The Change Request Status Notification Rules for the Change Reason Codes identified in Section

7.1 are specified in Table 7-Band Table 7-C.

Change Request Status Notification Rules** Table 7-B

CR 1060 - Reverse Retailer - Cooling Off

PARTICIPANT ROLE - Receives Notification of Change

Status Change	FRMI	P	LR		LNSP		MDP		МРВ		RoLF	t	RP	
	N	С	N	С	N	С	N	С	N	С	N	С	N	С
CANCELLED	-	Yes	-	-	-	-	-	-	-	-	-	-	-	-
COMPLETED	Yes	Yes	-	-	-	Yes	-	Yes	-	Yes	-	-	Yes	Yes
OBJECTED	-	-	-	-	-	-	-	-	-	-	-	-	-	-
PENDING	-	Yes	-	-	-	-	-	-	-	-	-	-	-	-
REJECTED	-	Yes	-	-	-	-	-	-	-	-	-	-	-	-
REQUESTED	-	Yes	-	-	-	-	-	-	-	-	-	-	-	-

Commented [JK1]:

** N = New Role, C = Current Role.

Table 7-c Change Request Status Notification Rules**

CR1061 – Not used in the NT Procedures

PARTICIPANT ROLE – Receives Notification of Change

Status Change	FRM	IP	LR		LNSF	•	MDF	,	MPE	;	RoLF	₹	RP	
	N	С	N	С	N	С	N	С	N	С	N	С	N	С
CANCELLED	-	-	-	-	-	-	-	-	-	-	-	-	-	-
COMPLETED	-	-	-	-	-	-	-	-	-	-	-	-	-	-
OBJECTED	-	-	-	-	-	-	-	-	-	-	-	-	-	-
PENDING	-	-	-	-	-	-	-	-	-	-	-	-	-	-
REJECTED	-	-	-	-	-	-	-	-	-	-	-	-	-	-
REQUESTED	-	-	-	-	-	-	-	-	-	-	-	-	-	-

Provide Data – Change Requests 8

8.1 **Provide Actual Change Date**

8.1.1 Application [1500]

1	Change Reason Code	Comment
	1500 – Provide Actual Change Date (MDP)	The MDP is required to provide MSATS with the Actual Change Date following the Initiation of a Change Request by a FRMP or MC requiring an Actual Change Date.

Conditions Precedent 8.1.2

- a. The NMI exists in MSATS.
- $\ b. \ \ The \ FRMP \ or \ the \ MC \ has \ Initiated \ a \ Change \ Request \ requiring \ an \ Actual \ Change \ Date.$
- c. The NMI Classification Code is SMALL or LARGE.
- d. The MDP has received a Data Request for the provision of the Actual Change Date.

8.1.3 **Initiating Roles**

The MDP may initiate a Change Request to submit an Actual Change Date to MSATS in accordance with section 8.1.4.

8.1.4 **MDP Requirements**

The MDP must:

- a. Obtain the NMI Checksum from an approved source.
- b. Confirm that the NMI is a valid NMI for the connection point prior to the Initiation of a Change Request.
- c. Provide the Actual Change Date to MSATS within 2 days of reading the meter or otherwise prescribed by the relevant Jurisdiction. In the case of a Retrospective Change, it must be provided within 2 days of
- d. Populate a Change Request with the following information:

Change Reason Code	Participant Transaction ID	NMI and NMI Checksum
Its Participant ID	Actual Change Date	Related Change Request ID
MDP		

8.1.5 Timeframe Rules

When preparing a Change Request, the MDP must choose a Proposed Change Date that lies between the Prospective Period and Retrospective Period, as shown in Table 8-A.

Table 8-A Timeframe Rules

CR 1500 – Provide Actual Change Date (MDP)

Objection Logging Period (business days)	Objection Clearing Period (business days)	Retrospective Period (business days)	Prospective Period (business days)
0	0	20	0

8.1.6 Objection Rules

Objections are not permitted.

8.1.7 Change Request Status Notification Rules

The Change Request Status Notification Rules for the Change Reason Codes identified in section 8.1.1 are specified in Table 8-B.

Table 8-B Change Request Status Notification Rules

CR 1500 – Provide Actual Change Date (MDP) PARTICIPANT ROLE – Receives Notification of Change

Status Change	atus Change FRMP LR		LR LNSP		MDP	MDP MPB		RoLF	RoLR		RP			
	N	С	N	С	N	С	N	С	N	С	N	С	N	С
CANCELLED	-	-	-	-	-	-	-	-	-	-	-	-	-	-
COMPLETED	-	-	-	-	-	-	-	-	-	-	-	-	-	-
OBJECTED	-	-	-	-	-	-	-	-	-	-	-	-	-	-
PENDING	-	-	-	-	-	-	-	-	-	-	-	-	-	-
REJECTED	-	-	-	-	-	-	Yes	Yes	-	-	-	-	-	-
REQUESTED	-	-	-	-	-	-	-	-	-	-	-	-	-	-

^{**} N = New Role, C = Current Role

Create NMI – Change Requests 9

9.1 **Create NMI**

9.1.1 **Application [2000 2001]**

Change Reason Code	Comment
2000 – Create NMI Details	Used where the New LNSP establishes the initial set of information in MSATS about a connection point to apply from a Prospective Day.
2001 – Create NMI Details – Retrospective	Used where the New LNSP establishes the initial set of information in MSATS about a connection point to apply from a Retrospective Day.

9.1.2 **Conditions Precedent**

- a. The NMI does not exist in MSATS.
- b. The NMI Classification Code is SMALL or LARGE.

9.1.3 **Initiating Roles**

A New LNSP may initiate a Change Request to create a NMI record in MSATS in accordance with section 9.1.4.

9.1.4 **LNSP Requirements**

The New LNSP must:

- a. Obtain the NMI Checksum from an approved source.
- b. Confirm that the NMI is a valid NMI for the connection point prior to the Initiation of a Change Request.
- c. Populate a Change Request with the following information:

Change Reason Code	Participant Transaction ID	NMI and NMI Checksum
Its Participant ID	Proposed Change Date	TNI Code
DLF Code	NMI Classification Code	Jurisdiction Code
FRMP (as nominated)	LR	RoLR
RP	MDP	МРВ
MPC	NMI Status Code	Locality
State	Postcode	Connection Configuration
Shared Isolation Point Flag		

d. Nominate itself as the New LNSP.

e. Populate the Change Request with values for the following address fields (as appropriate):

DPID	Flat Number	Flat Type
Floor Number	Floor Type	House Number
House Number Suffix	Location Descriptor	Lot Number
Street Name	Street Suffix	Street Type
GNAF PID	Section Number	DP Number
House Number To	House Number To Suffix	

The New LNSP may populate the Change Request with the following information:

Parent Name	Building Name	Feeder Class
Customer Threshold Code		

The New LNSP for NMI Classifications SMALL and LARGE may populate the Change Request with the following information:

9.1.5 **MPB Requirements**

On receipt of the Change Request Status notification for the Completed status, the New MPB must provide the Metering Installation Type Code to MSATS when known, using Change Reason Code 3000 or 3001.

Timeframe Rules 9.1.6

When preparing a Change Request, the New LNSP must choose, for the identified Change Reason Codes, a Proposed Change Date that lies between the Prospective Period and Retrospective Period, as shown in Table 9-A.

Table 9-A Timeframe Rules

CR 2000 - Create NMI Details

Objection Logging (business days)	g Period	Objection Cleari (business days)	ng Period	Retrospective Period (<i>business</i> <i>days</i>)	Prospective Period (business days)
SMALL NMI	SMALL NMI LARGE NMI SMALL NMI		LARGE NMI		
1	1	10	20	0	65

CR 2001 - Create NMI Details - Retrospective

Objection Logging Period (business days)	Objection Clearing Period (business days)	Retrospective Period (business days)	Prospective Period (business days)
1	10	130	0

9.1.7 Objection Rules

The 'Yes' Roles specified in Table 9-B may Object using the Objection Codes indicated against their Roles within the Objection Logging Period specified in Table 9-A.

Table 9-B Objection Rules"

CR 2000 - Create NMI Details

Objection Code			FRM	FRMP LR		MDP	MDP MPB		RoLR		RP		LNSP			
Code	Class		N	С	N	С	N	С	N	С	N	С	N	С	N	С
BADMETER	ALL	ALL	-	-	-	-	-	-	-	-	-	-	Yes	-	-	-
BADPARTY	SMALL		Vas				Yes		Vas				Yes			
	LARGE	ALL	Yes	-	-	-	162		- Yes	-	-	-	-	-	-	-

CR 2001 – Create NMI Details – Retrospective

Objection	NMI	Jur'n	lur'n FRMP		VIP LR		MDP		МРВ		RoLF	i .	RP	RP		LNSP	
Code	Class		N	С	N	С	N	С	N	С	N	С	N	С	N	С	
BADPARTY	All	ALL	-	-	-	-	-	-	-	-	-	-	Yes	-	-	-	
NOTRESP	SMALL	ALL	Yes				Yes	_	Yes	_			Yes				
	LARGE	ALL	res	-			163	-	res	-	-	_	-			_	
RETRO	All	All	Yes	-	-	-	-	-	-	-	-	-	-	-	-	-	

9.1.8 Change Request Status Notification Rules

The Change Request Status Notification Rules for the Change Reason Codes identified in section 9.1.1 are specified in Table 9-C.

Table 9-C Change Request Status Notification Rules"

CR 2000 - Create NMI Details

CR 2001 – Create NMI Details – Retrospective

PARTICIPANT ROLE – Receives Notification of Change

Status Change	FRMI	,	LR		LNSP		MDP		МРВ		RoLF	:	RP	
	N	С	N	С	N	С	N	С	N	С	N	С	N	С
CANCELLED	Yes	-	-	-	Yes	-	Yes	-	Yes	-	-	-	Yes	-
COMPLETED	Yes	-	-	-	Yes	-	Yes	-	Yes	-	-	-	Yes	-
OBJECTED	Yes	-	-	-	Yes	-	Yes	-	Yes	-	-	-	Yes	-
PENDING	Yes	-	-	-	Yes	-	Yes	-	Yes	-	-	-	Yes	-
REJECTED	Yes	-	-	-	Yes	-	Yes	-	Yes	-	-	-	Yes	-
REQUESTED	Yes	-	-	-	Yes	-	Yes	-	Yes	-	-	-	Yes	-

^{**} N = New Role, C = Current Role.

9.2 Create Child NMI

9.2.1 Application [2020 2021]

Change Reason Code Comment	Comment
2020 – Create NMI Details – Child	Used where the New LNSP establishes the initial set of information in MSATS about a <i>connection point</i> that is, or will be, connected to an <i>embedded network</i> to apply from a Prospective Day.
2021 – Create NMI Details – Child –Retrospective	Used where the New LNSP establishes the initial set of information in MSATS about a <i>connection point</i> that is, or will be, connected to an <i>embedded network</i> to apply from a Retrospective Day.

9.2.2 Conditions Precedent

- a. The NMI does not exist in MSATS.
- b. The NMI Classification Code is SMALL or LARGE.

9.2.3 Initiating Roles

A New LNSP may initiate a Change Request to create a *NMI* record in MSATS in accordance with section 9.2.4.

9.2.4 LNSP Requirements

The New LNSP must:

- a. Obtain the NMI Checksum from an approved source.
- b. Confirm that the NMI is a valid NMI for the connection point prior to the Initiation of a Change Request.
- c. Populate a Change Request with the following information:

Change Reason Code	Participant Transaction ID	NMI and NMI Checksum
Its Participant ID	Proposed Change Date	TNI Code
DLF Code	NMI Classification Code	Jurisdiction Code
Child Name	FRMP (as nominated)	LR
RoLR	RP	MDP
МРВ	MPC	NMI Status Code
Locality	State	Postcode
LNSP	Connection Configuration	Shared Isolation Point Flag

- d. Nominate itself as the LNSP.
- e. Populate the Change Request with values for the following address fields (as appropriate):

DPID	Flat Number	Flat Type
Floor Number	Floor Type	House Number
House Number Suffix	Location Descriptor	Lot Number
DPID	Flat Number	Flat Type
Street Name	Street Suffix	Street Type
GNAF PID	Section Number	DP Number
House Number To	House Number To Suffix	

The New LNSP may populate the Change Request with the following information:

Parent Name	Building Name	Feeder Class
Customer Threshold Code	Feeder Class	

9.2.5 MPB Requirements

The New MPB must on receipt of the Change Request Status notification for the Completed status, provide the Metering Installation Type Code to MSATS using Change Reason Code 3000 or 3001.

9.2.6 Timeframe Rules

When preparing a Change Request, the New LNSP must choose a Proposed Change Date that lies between the Prospective Period and Retrospective Period, as shown in Table 9-D.

Table 9-D Timeframe Rules

CR 2020 - Create NMI Details - Child

Objection Logg (business days)				Retrospective Period (business days)	Prospective Period (business days)
SMALL NMI	LARGE NMI	SMALL NMI	LARGE NMI		
1	1	10	20	0	65

CR 2020 – Create NMI Details – Child Retrospective

Objection Log		Objection Clear (business days)	•	Retrospective Period (business days)	Prospective Period (business days)
SMALL NMI	LARGE NMI	SMALL NMI	LARGE NMI		
1	1	10	20	130	0

9.2.7 Objection Rules

The 'Yes' Roles specified in Table 9-E may Object using the Objection Codes indicated against their Roles within the Objection Logging Period specified in Table 9-D.

Table 9-E Objection Rules"

CR 2020 - Create NMI Details - Child

Objection NMI Code Class		Jur'n	FRMP		ENLR		MDP	MDP		МРВ		RoLR		RP		LNSP	
	Class		N	С	N	С	N	С	N	С	N	С	N	С	N	С	
BADPARTY	SMALL	NSW VIC SA NT	-	-	-	-	-	-	-	-	-	-	Yes	-	-	-	
	LARGE	ALL	_														
NOTRESP	SMALL	NSW VIC SA NT	Yes	-	-	-	Yes	-	Yes	-	-	-	Yes	-	-	-	
	LARGE	ALL	-														

CR 2021 – Create NMI Details – Child – Retrospective

Objection Code	NMI	Jur'n	FRMP	FRMP		ENLR		MDP		МРВ		RoLR		RP		LNSP	
0000	Class		N	С	N	С	N	С	N	С	N	С	N	С	N	С	
BADPARTY	SMALL	NSW	-	-	-	-	-	-	-	-	-	-	Yes	-	-	-	
		VIC															
		SA															
		NT	_														
	LARGE	ALL															
NOTRESP	SMALL	NSW VIC	Yes	-	-	-	Yes	-	Yes	-	-	-	Yes	-	-	-	
		SA															
		NT															
	LARGE	ALL															
RETRO	SMALL	NSW VIC	Yes	-	-	-	-	-	-	-	-	-	-	-	-	-	
		SA															
		NT	_														
	LARGE	ALL															

^{**} N = New Role, C = Current Role.

9.2.8 Change Request Status Notification Rules

The Change Request Status Notification Rules for the Change Reason Codes identified in section 9.2.1 are specified in Table 9-F.

Table 9-F Change Request Status Notification Rules

CR 2020 - Create NMI Details - Child

CR 2021 - Create NMI Details - Child - Retrospective

PARTICIPANT ROLE – Receives Notification of Change

Status Change	FRMF	,	LR		LNSP		MDP		МРВ		RoLF	1	RP	
	N	С	N	С	N	С	N	С	N	С	N	С	N	С
CANCELLED	Yes	-	Yes	-	Yes	-	Yes	-	Yes	-	-	-	Yes	-
COMPLETED	Yes	-	Yes	-	Yes	-	Yes	-	Yes	-	-	-	Yes	-
OBJECTED	Yes	-	Yes	-	Yes	-	Yes	-	Yes	-	-	-	Yes	-
PENDING	Yes	-	Yes	-	Yes	-	Yes	-	Yes	-	-	-	Yes	-
REJECTED	Yes	-	Yes	-	Yes	-	Yes	-	Yes	-	-	-	Yes	-
REQUESTED	Yes	-	Yes	-	Yes	-	Yes	-	Yes	-	-	-	Yes	-

^{**} N = New Role, C = Current Role.

9.3 Not used in the NT Procedures

9.4 Not used in the NT Procedures

10 Not used in the NT Procedures

Create and maintain metering – change 11 requests

Create Metering Installation Details 11.1

11.1.1 Application [3000 3001]

Change Reason Code	Comment
3000 – Create Metering Installation Details	Used where the Current MPB makes a Prospective Change to the initial set of information in MSATS about the <i>metering installation</i> details, and there is no associated <i>meter</i> removal for the <i>NMI</i> for the same effective date.
3001 – Create Metering Installation Details – Retrospective	Used where the Current MPB makes a Retrospective Change to the initial set of information in MSATS about the <i>metering installation</i> details, and there is no associated meter removal for the <i>NMI</i> for the same effective date.

11.1.2 Conditions Precedent

- a. The NMI exists in MSATS.
- b. The metering installation details do not exist in MSATS.
- c. The NMI Classification Code is SMALL or LARGE.

11.1.3 Initiating Roles

a. A Current MPB may initiate a Change Request to create $\it metering installation records in MSATS in$ accordance with section 11.1.4.

11.1.4 MPB Requirements

The Current MPB must:

Obtain the NMI Checksum from an approved source.

Confirm that the NMI is a valid NMI for the connection point prior to the Initiation of a Change Request.

Populate a Change Request with the following information:

Change Reason Code	Participant Transaction ID	NMI and NMI Checksum
Its Participant ID	Proposed Change Date	Meter Serial ID (at least one)
Metering Installation Type Code (for each meter)	Meter Register Status Code (for each <i>meter</i>)	Register ID (at least one for each meter)
Register Identifier Status Code (for each register ID)	Actual/Cumulative Indicator (for each Register ID)	Controlled Load Indicator (for each Register ID)
Dial Format (for each Register ID)	Multiplier Value (for each Register ID)	Time of Day Code (for each Register ID)

Change Reason Code	Participant Transaction ID	NMI and NMI Checksum
Unit of Measure Code (for each Register ID)	Network Tariff Code (for each Register ID)	MDM Contributory Suffix (for each register)
GPS Coordinates - Latitude	GPS Coordinates - Longitude	Meter Manufacturer
Meter Model	Meter Use	

Where changes to Network Tariff information are required:

Check that the Network Tariff Code is correct and, if it is not, update it to have the correct value.

Change the Network Tariff Code to ensure that the current information provided in MSATS is the latest information available from the Current LNSP.

The Current MPB may:

Populate the Change Request with the following information for each meter:

NSRD	Meter Location	Meter Hazard
Meter Read Type	Last Test Date	Test Result
Current Transformer Location	Current Transformer Type	Current Transformer Ratio (Available)
Current Transformer Accuracy Class	Current Transformer Test	Current Transformer Ratio (Connected)
Current Transformer Test Date	Voltage Transformer Location	Voltage Transformer Type
Voltage Transformer Ratio (Available and Connected)	Voltage Transformer Accuracy Class	Voltage Transformer Test
Voltage Transformer Test Date		

 $\underline{\text{a. Populate the Change Reque st with the following information for each register:}}\\$

Network Tariff Code Additional Information

b. For Retrospective Changes populate the Change Request with the following information:

Actual End Date

11.1.5 Timeframe Rules

When preparing a Change Request, the Current MPB must choose a Proposed Change Date that lies between the Prospective Period and Retrospective Period, as shown in Table 11-A.

Table 11-A Timeframe Rules

CR 3000 - Create Meter Details

Objection Logging Period	Objection Clearing Period (business days)	Retrospective Period	Prospective Period
(business days)		(business days)	(business days)
0	0	0	65

CR 3001 – Create Meter Details – Retrospective

Objection Logging Period (business days)	Objection Clearing Period (business days)	Retrospective Period (business days)	Prospective Period (business days)
0	0	140	0

11.1.6 Objection Rules

Objections are not permitted.

11.1.7 Change Request Status Notification Rules

The Change Request Status Notification Rules are specified in Table 11-B.

Table 11-B Change Request Status Notification Rules"

CR 3000 - Create Meter Details

CR 3001 – Create Meter Details – Retrospective PARTICIPANT ROLE – Receives Notification of Change

Status Change	FRM	Р	ENL (N/		LNSP		MDP		МРВ		RoLi	₹	RP		DRSP	(N/A)
	N	С	N	С	N	С	N	С	N	С	N	С	N	С	N	С
CANCELLED	-	-	-	-	-	-	-	-	-	Yes	-	-	-	-	-	-
COMPLETED	-	Yes	-	-	-	Yes	-	Yes	-	Yes	-	-	-	Yes	-	-
OBJECTED	-	-	-	-	-	-	-	-	-	-	-	-	-	-	-	-
PENDING	-	-	-	-	-	-	-	-	-	-	-	-	-	-	-	-
REJECTED	-	-	-	-	-	-	-	-	-	Yes	-	-	-	-	-	-
REQUESTED	-	-	-	-	-		-	-	-	-	-	-	-	-	-	-

^{**} N = New Role, C = Current Role.

Exchange of Metering Information 11.2

11.2.1 Application [3004 3005]

Change Reason Code	Comment
3004 – Exchange of Metering information	Used where the Current MPB is required to provide a Prospective Change to the information in MSATS about the <i>metering installation</i> details. The change will include the removal of at least one existing meter and the installation of at least one new meter. A minimum set of <i>metering installation</i> details for the <i>NMI</i> shall exist upon completion of the Change Request.
3005 – Exchange of Metering information – Retrospective	Used where the Current MPB is required to provide a Retrospective Change to the information in MSATS about the <i>metering installation</i> details. The change will include the removal of at least one existing meter and the installation of at least one new meter. A minimum set of <i>metering installation</i> details for the <i>NMI</i> shall exist upon completion of the Change Request.

11.2.2 Conditions Precedent

- a. The NMI exists in MSATS.
- b. The metering installation details exist in MSATS.
- c. At least one meter is removed, and one meter is created in each Change Request.
- d. The Meter Serial ID for the installed meter shall be different to the existing Meter Serial ID for the same
- e. The NMI Classification Code is SMALL or LARGE.

11.2.3 Initiating Roles

- a. A Current MPB may initiate a Change Request to change and create metering installation records in MSATS in accordance with section 11.2.4.
- b. A minimum set of metering installation details for the NMI shall exist upon Completion of the Change Request

11.2.4 MPB Requirements

The Current MPB must:

- a. Obtain the NMI Checksum from an approved source.
- b. Confirm that the NMI is a valid NMI for the connection point prior to the Initiation of a Change Request.
- c. Populate the Change Request with the following information:

Change Reason Code	Participant Transaction ID	Its Participant ID
Proposed Change Date	NMI and NMI Checksum	
Meter Serial ID (for each <i>meter</i>)		

 ${\tt d. \ \ For\ each\ meter\ associated\ to\ the\ NMI,\ where\ the\ Meter\ Register\ Status\ Code\ is\ to\ be\ 'C'\ populate\ the\ Change}$ Request with the following information (where this information does not currently exist in MSATS):

Meter Register Status Code	Metering Installation Type Code	Meter Manufacturer	
Meter Model	Meter Use		

e. For all Register IDs associated with the NMI, where the Register Identifier Status Code is to be ${\rm `C'}$ populate the Change Request with the following information (where this information does not currently exist in MSATS):

Register ID	Unit of Measure Code (for each Register ID)	Multiplier Value (for each Register ID)
Time of Day Code (for each Register ID)	Dial Format (for each Register ID)	Register Identifier Status Code (for each Register ID)
Controlled Load Indicator (for each Register ID)	Actual/Cumulative Indicator (for each Register ID)	Network Tariff Code (for each Register ID)
MDM Contributory Suffix (for each register)		

- f. Where changes to Network Tariff information are required:
 - i. Check that the Network Tariff Code is correct and, if it is not, update it to have the correct value.
 - ii. Change the Network Tariff Code to ensure that the current information provided in MSATS is the latest information available from the Current LNSP.

The Current MPB may:

g. Populate the Change Request with the following information for each meter:

NSRD	Meter Location	Meter Hazard
Meter Read Type	Last Test Date	Test Result
Current Transformer Location	Current Transformer Type	Network Tariff Code Additional Information
Current Transformer Ratio (Available)	Current Transformer Accuracy Class	Current Transformer Test



Current Transformer Ratio (Connected)	Current Transformer Test Date	Voltage Transformer Location
Voltage Transformer Type	Voltage Transformer Ratio (Available and Connected)	Voltage Transformer Accuracy Class
Voltage Transformer Test		

 $h. \ \ \ For \ Retrospective \ Changes, \ populate \ the \ Change \ Request \ with:$

Actual End Date

11.2.5 Timeframe Rules

When preparing a Change Request, the Current MPB must choose, a Proposed Change Date that lies between the Prospective Period and Retrospective Period, as shown in Table 11-C.

Table 11-C Timeframe Rules

CR 3004 – Exchange of Metering Information

Objection Logging Period (business days)	Objection Clearing Period (business days)	Retrospective Period (business days)	Prospective Period (business days)
0	0	0	65

CR 3005 – Exchange of Metering Information – Retrospective

Objection Logging Period (business days)	Objection Clearing Period (business days)	Retrospective Period (business days)	Prospective Period (business days)
0	0	140	0

11.2.6 Objection Rules

Objections are not permitted.

11.2.7 Change Request Status Notification Rules

The Change Request Status Notification Rules are specified in Table 11-D.

Table 11-D Change Request Status Notification Rules

CR 3004 – Exchange of Metering Information

CR 3005 – Exchange of Metering Information – Retrospective PARTICIPANT ROLE – Receives Notification of Change

Status Change	FRIV	IP	ENL (N/		LNSP		MDP		МРВ		RoLi	₹	RP		DRSF	(N/A)
	N	С	N	С	N	С	N	С	N	С	N	С	N	С	N	С
CANCELLED	-	-	-	-	-	-	-	-	-	Yes	-	-	-	-	-	-
COMPLETED	-	Yes	-	-	-	Yes	-	Yes	-	Yes	-	-	-	Yes	-	-
OBJECTED	-	-	-	-	-	-	-	-	-	-	-	-	-	-	-	-
PENDING	-	-	-	-	-	-	-	-	-	-	-	-	-	-	-	-
REJECTED	-	-	-	-	-	-	-	-	-	Yes	-	-	-	-	-	-
REQUESTED	-	-	-	-	-	-	-	-	-	-	-	-	-	-	-	-

^{**} N = New Role, C = Current Role.

11.3 Change Metering Installation Details

11.3.1 Application [3050 3051]

Change Reason Code	Comment
3050 – Change Metering Installation Details	Used where the Current MPB is required to make a Prospective Change to the <i>metering installation</i> details in MSATS. Each Meter Serial ID must exist in MSATS and a minimum set of <i>metering installation</i> details for the <i>NMI</i> shall exist upon Completion of the Change Request.
3051 – Change Metering Installation Details – Retrospective	Used where the Current MPB is required to make a Retrospective Change to the <i>metering installation</i> details in MSATS. Each Meter Serial ID must exist in MSATS and a minimum set of <i>metering installation</i> details for the <i>NMI</i> shall exist upon Completion of the Change Request.

11.3.2 Conditions Precedent

- a. The NMI exists in MSATS.
- b. The metering installation details exist in MSATS.
- c. The NMI Classification Code is SMALL or LARGE.

11.3.3 Initiating Roles

a. A Current MPB may initiate a Change Request to change *metering installation* records in MSATS in accordance with section 11.3.4.

11.3.4 MPB Requirements

The Current MPB must:

- a. Obtain the NMI Checksum from an approved source.
- b. Confirm that the NMI is a valid NMI for the connection point prior to the Initiation of a Change Request.
- c. Populate a Change Request with the following information:

Change Reason Code	Participant Transaction ID	NMI and NMI Checksum
Its Participant ID	Proposed Change Date	Meter Serial ID (at least one)

d. For each meter associated with the NMI populate the Change Request with the following information (where this information does not currently exist in MSATS):

Meter Register Status Code	Metering Installation Type Code	Meter Manufacturer
Meter Model	Meter Use	

e. For all Register IDs associated with the NMI, where the Register Identifier Status Code is to be 'C' populate the Change Request with the following information (where this information does not currently exist in MSATS):

MDM Contributory Suffix (for a register)	Network Tariff Code	
--	---------------------	--

f. For all Register IDs associated with the NMI, where the Register Identifier Status Code is to be 'C' populate the Change Request with the following information:

Register ID	Register Identifier Status Code	Actual/Cumulative Indicator
Controlled Load Indicator	Dial Format	Multiplier Value
Time of Day Code	Unit of Measure Code	

- g. Where changes to Network Tariff information are required:
 - i. Check that the Network Tariff Code is correct and, if it is not, update it to have the correct value.
 - ii. Change the Network Tariff Code to ensure that the current information provided in MSATS is the latest information available from the Current LNSP.

The Current MPB may:

h. Populate the Change Request with the following information:

Meter Hazard	Meter Location	Meter Read Type
Additional Site Information	Meter Point	Meter Route
Test Result	Last Test Date	Network Tariff Code Additional Information
Current Transformer Location	Current Transformer Type	Current Transformer Ratio (Available)
Current Transformer Accuracy Class	Current Transformer Test	Current Transformer Ratio (Connected)
Current Transformer Test Date	Voltage Transformer Location	Voltage Transformer Type
Voltage Transformer Ratio (Available and Connected)	Voltage Transformer Accuracy Class	Voltage Transformer Test
Voltage Transformer Test Date	GPS Coordinates - Latitude	GPS Coordinates – Longitude

For CR 3051, populate the Change Request with:

Actual End Date

11.3.5 Timeframe Rules

When preparing a Change Request, the Current MPB must choose a Proposed Change Date that lies between the Prospective Period and Retrospective Period, as shown in Table 11-E

Table 11-E Timeframe Rules

CR 3050 – Change Meter Details

Objection Logging Period (business days)	Objection Clearing Period (business days)	Retrospective Period (business days)	Prospective Period (<i>business days</i>)
0	0	0	65

CR 3051 – Change Meter Details – Retrospective

Objection Logging Period (business days)	Objection Clearing Period (business days)	Retrospective Period (business days)	Prospective Period (business days)
0	0	140	0

11.3.6 Objection Rules

Objections are not permitted.

11.3.7 Change Request Status Notification Rules

The Change Request Status Notification Rules are specified in Table 11-F.

Table 11-F – Change Request Status Notification Rules"

CR 3050 – Change Meter Details

CR 3051 – Change Meter Details – Retrospective

PARTICIPANT ROLE – Receives Notification of Change

Status Change	FRIV	IP	ENL (N/		LNSP		MDP	,	МРВ		RoLi	₹	RP		DRSF	P (N/A)
	N	С	N	С	N	С	N	С	N	С	N	С	N	С	N	С
CANCELLED	-	-	-	-	-	-	-	-	-	Yes	-	-	-	-	-	-
COMPLETED	-	Yes	-	-	-	Yes	-	Yes	-	Yes	-	-	-	Yes	-	-
OBJECTED	-	-	-	-	-	-	-	-	-	-	-	-	-	-	-	-
PENDING	-	-	-	-	-	-	-	-	-	-	-	-	-	-	-	-
REJECTED	-	-	-	-	-	-	-	-	-	Yes	-	-	-	-	-	-
REQUESTED	-	-	-	-	-	-	-	-	-	-	-	-	-	-	-	-

^{**} N = New Role, C = Current Role.

11.4 Not used in the NT Procedures

11.5 Not used in the NT Procedures

Change Network Tariff Code 11.6

11.6.1 Application [3100 3101]

Change Reason Code	Comment
3100 – Change Network Tariff	Used where the Current LNSP is required to make a Prospective Change to Network Tariff Code.
3101 – Change Network Tariff – Retrospective	Used where the Current LNSP is required to make a Retrospective Change to the Network Tariff Code.

11.6.2 Conditions Precedent

The NMI exists in MSATS.

The NMI Classification Code is SMALL or LARGE.

The Meter Register data is loaded into MSATS.

11.6.3 Initiating Roles

a. A Current LNSP may initiate a Change Request to change a Network Tariff Code in accordance with section 11.6.4.

11.6.4 LNSP or ENM Requirements

The Current LNSP must for each Register ID:

- a. Check that the Network Tariff Code created by the MPB when the meter was created in MSATS is correct and, if it is not, update it to have the correct value.
- b. Change the Network Tariff Code in MSATS to ensure that the current information provided in MSATS is the latest information available from the Current LNSP.
- c. Obtain the NMI Checksum from an approved source.
- d. Confirm that the NMI is a valid NMI for the connection point prior to the Initiation of a Change Request.
- e. Populate a Change Request with the following information:

Change Reason Code	Participant Transaction ID	NMI and NMI Checksum
Its Participant ID	Proposed Change Date	Meter Serial ID
Register ID	Network Tariff Code (for each register)	

The Current LNSP may:

f. Populate a Change Request with the following information:

Network Tariff Code Additional Information

 ${\it g.} \ \ {\it For Retrospective Changes, populate the Change Request with the following information:}$

Actual End Date

11.6.5 Timeframe Rules

When preparing a Change Request, the Current LNSP must choose, for the identified Change Reason Codes, a Proposed Change Date that lies between the Prospective Period and Retrospective Period, as shown in Table 11-G.

Table 11-G Timeframe Rules

CR 3100 – Change Network Tariff

Objection Logging Period (business days)	Objection Clearing Period (business days)	Retrospective Period (business days)	Prospective Period (business days)
0	0	0	65

${\sf CR~3101-Change~Network~Tarriff-Retrospective}$

Objection Logging Period (business days)	Objection Clearing Period (business days)	Retrospective Period (business days)	Prospective Period (business days)
0	0	140	0

11.6.6 Objection Rules

Objections are not permitted.

11.6.7 Change Request Status Notification Rules

The Change Request Status Notification Rules are specified in Table 11-H.

Table 11-H Change Request Status Notification Rules"

CR 3100 – Change Network Tariff

CR 3101 – Change Network Tariff – Retrospective

PARTICIPANT ROLE – Receives Notification of Change

Status Change	FRIV	IP	ENL (N/		LNSP		MDP	•	МРВ		RoL	R	RP		DRSF	(N/A)
	N	С	N	С	N	С	N	С	N	С	N	С	N	С	N	С
CANCELLED	-	-	-	-	-	Yes	-	-	-	-	-	-	-	-	-	-
COMPLETED	-	Yes	-	-	-	Yes	-	Yes	-	Yes	-	-	-	Yes	-	-
OBJECTED	-	-	-		-	-	-	-	-	-	-	-	-	-	-	-
PENDING	-	-	-	-	-	-	-	-	-	-	-	-	-	-	-	-
REJECTED	-	-	-	-	-	Yes	-	-	-	-	-	-	-	-	-	-
REQUESTED	-	-	-	-	-	-	-	-	-	-	-	-	-	-	-	-

^{**} N = New Role, C = Current Role.

12 Not used in the NT Procedures

Maintain NMI – Change Requests 13

13.1 **Update Next Scheduled Read Date**

13.1.1 Application [5070 5071]

Change Reason Code	Comment
5070 – Update Next Scheduled Read Date	Used where the Current MDP is required to provide MSATS with the NSRD prospectively.
5071 – Update Next Scheduled Read Date – Retrospective	Used where the Current MDP is required to provide MSATS with the NSRD retrospectively. Note if this transaction is submitted by batch, MSATS will be updated straight away.

13.1.2 Conditions Precedent

- a. The NMI exists in MSATS.
- b. The NMI Classification Code is SMALL or LARGE .
- c. The metering installation is manually read.

13.1.3 Initiating Roles

A Current MDP may initiate a Change Request to submit the NSRD to MSATS in accordance with section 13.1.4

MDP Requirements 13.1.4

The Current MDP must:

- a. Obtain the NMI Checksum from an approved source.
- b. Confirm that the NMI is a valid NMI for the connection point prior to the Initiation of a Change Request.
- c. Populate a Change Request with the following information:

Change Reason Code	Participant Transaction ID	NMI and NMI Checksum
Its Participant ID	Proposed Change Date	Meter Serial ID
NSRD		

The Current MDP may:

- d. Obtain the Meter Reading frequency from the New FRMP.
- e. Obtain the Meter Reading schedule from the MPC or MC.

13.1.5 Timeframe Rules

When preparing a Change Request, the Current MDP must choose a Proposed Change Date that lies between the Prospective Period and Retrospective Period, as shown in Table 13-A.

Table 13-A Timeframe Rules

CR 5070 – Update Next Scheduled Read Date

Objection Logging Period (business days)	Objection Clearing Period (business days)	Retrospective Period (business days)	Prospective Period (business days)
0	0	0	3

CR 5071 – Update Next Scheduled Read Date – Retrospective

Objection Logging Period (business days)	Objection Clearing Period (business days)	Retrospective Period (business days)	Prospective Period (business days)
0	0	1	0

13.1.6 Objection Rules

Objections are not permitted.

13.1.7 Change Request Status Notification Rules

The Change Request Status Notification Rules are specified in Table 13-B.

Table 13-B Change Request Status Notification Rules"

CR 5070 – Update Next Scheduled Read Date

CR 5071 – Update Next Scheduled Read Date – Retrospective

PARTICIPANT ROLE – Receives Notification of Change

Status Change	FRMI	P	LR		LNSP		MDF	,	МРВ		RoLF	1	RP	
	N	С	N	С	N	С	N	С	N	С	N	С	N	С
CANCELLED	-	-	-	-	-	-	-	-	-	-	-	-	-	-
COMPLETED	-	Yes	-	-	-	-	-	-	-	-	-	-	-	-
OBJECTED	-	-	-	-	-	-	-	-	-	-	-	-	-	-
PENDING	-	-	-	-	-	-	-	-	-	-	-	-	-	-
REJECTED	-	-	-	-	-	-	-	-	-	-	-	-	-	-
REQUESTED	-	-	-	-	-	-	-	-	-	-	-	-	-	-

^{**} N = New Role, C = Current Role.

13.2 Backdate NMI

13.2.1 Application [5001 5021]

Change Reason Code	Comment
5001 – Backdate NMI Start Date	Used where AEMO, on request from an LNSPor the LNSP, backdates the initial set of information in MSATS in regard to a connection point to apply from a Retrospective Day.
5021 – Backdate NMI Start Date – Child	Used where AEMO, on request from an LNSP, or the LNSP, backdates the initial set of information in MSATS about a child connection point.

13.2.2 Conditions Precedent

- a. The NMI exists in MSATS.
- b. The NMI Classification Code is SMALL or LARGE.

13.2.3 Initiating Roles

AEMO, or the LNSP may initiate a Change Request to backdate a NMI's Start Date in MSATS in accordance with section $\underline{13.2.4}$ or $\underline{13.2.6}$.

13.2.4 LNSP Requirements (5001 only)

The New LNSP (who must be the Current LNSP for the period where the NMI exists in MSATS) must:

- a. Obtain the NMI Checksum from an approved source.
- b. Confirm that the NMI is still a valid NMI for the connection point prior to the Initiation of a Change Request.
- c. Populate a Change Request with values for the following data items:

Participant Transaction ID	NMI and NMI Checksum	Its Participant ID
Proposed Change Date	Actual End Date (which should be the day prior to the day that the NMI Master Record starts)	TNI Code
DLF Code	NMI Classification Code	Jurisdiction Code
FRMP	LR	RoLR
RP	MDP	MPB
MPC	LNSP as itself	NMI Status Code
Locality	State	Postcode
Shared Isolation Point Flag	Connection Configuration	

d. Populate the Change Request with values for the following address fields (as appropriate):

DPID	Flat Number	Flat Type
Floor Number	Floor Type	House Number
House Number Suffix	Location Descriptor	Lot Number
Street Name	Street Suffix	Street Type
GNAF PID	Section Number DP Number	
House Number To	House Number To Suffix	

The LNSP may:

e. Populate the Change Request with the following information:

Parent Name	Building Name	Feeder Class
Customer Threshold Code	Feeder Class	

13.2.5 LNSP Requirements (5021 only)

The New LNSP (who must be the Current LNSP for the period where the NMI exists in MSATS) must:

- a. Obtain the NMI Checksum from an approved source. Confirm that the NMI is still a valid NMI for the connection point.
- b. Provide AEMO with values for the following data items:

Change Reason Code	Participant Transaction ID	NMI and NMI Checksum
Participant ID	Proposed Change Date	Actual End Date (which should be the day prior to the day that the NMI Master Record starts on)
TNI Code	DLF Code	NMI Classification Code
Jurisdiction Code	Child Name	FRMP
LR	RoLR	RP
MDP	МРВ	MPC
LNSP	NMI Status Code	Locality
State	Postcode	Shared Isolation Point Flag
Connection Configuration		

c. Provide AEMO with values for the following address fields (as appropriate):

DPID	Flat Number	Flat Type
Floor Number	Floor Type	House Number
House Number Suffix	Location Descriptor	Lot Number
Street Name	Street Suffix	Street Type
Street Name House Number To	Street Suffix GNAF PID	Street Type Section Number

The LNSP may provide AEMO with the following information

Parent Name	Building Name	Feeder Class
Customer Threshold Code	Building Name2	

13.2.6 AEMO Requirements

AEMO must, on request from an LNSP, populate a Change Request with the data provided by the LNSP in accordance with section 13.2.4 (CR 5001) or LNSP in accordance with section 13.2.5 (CR 5021).

13.2.7 **MPB Requirements**

The New MPB must, on receipt of a Completed notification, backdate the metering installation details using CR 3001.

13.2.8 **Timeframe Rules**

When preparing a Change Request, AEMO or the LNSP (as applicable) must choose a Proposed Change Date that lies between the Prospective Period and Retrospective Period, as shown in Table 13-C.

Table 13-C Timeframe Rules

CR 5001 - Backdate NMI Start Date

CR 5021 - Backdate NMI Start Date - Child

Objection Logging (business days)	g Period	Objection Clearin (business days)	g Period	Retrospective Period (business days)	Prospective Period (business days)
SMALL NMI	LARGE NMI	SMALL NMI	LARGE NMI		
1	1	10	20	140	0

13.2.9 Objection Rules

The 'Yes' Roles specified in Table 13-D may Object using the Objection Codes indicated against their Roles within the Objection Logging Period specified in Table 13-C.

Table 13-D Objection Rules"

CR 5001 – Backdate NI Start Date

Objection Code	NMI	Jur'n	FRMP		ENLF	₹	MDP		МРВ		RoL	R	RP		LNS	P
Couc	Class		N	С	N	С	N	С	N	С	N	С	N	С	N	С
BADPARTY	ALL	ALL	-	-	-	-	-	-	-	-	-	-	Yes	-	-	-
NOTRESP	SMALL	ALL	Yes	-	-	-	Yes	-	Yes	-	-	-	Yes	-	-	-
	LARGE												-			

CR 5021 – Backdate NMI Start Date – Child

Objection Code	NMI	Jur'n	FRMP		ENLR	:	MDP		МРВ		RoL	R	RP		LNS	,
Code Class		N	С	N	С	N	С	N	С	N	С	N	С	N	С	
BADPARTY	SMALL	ALL	-	-	-	-	-	-	-	-	-	-	Yes	-	-	-
	LARGE															
NOTRESP	SMALL	ALL	Yes	-	Yes	-	Yes	-	Yes	-	-	-	Yes	-	-	-
	LARGE												-			
RETRO	SMALL	NSW VIC	Yes	-	Yes	-	-	-	-	-	-	-	-	-	-	-
		SA														
		NT														

^{**} N = New Role, C = Current Role.

13.2.10 Change Request Status Notification Rules

The Change Request Status Notification Rules are specified in Table 13-E.

Table 13-E Change Request Status Notification Rules**

CR 5001 – Backdate NMI Start Date

CR 5021 – Backdate NMI Start Date - ChildPARTICIPANT ROLE – Receives Notification of Change

Status Change	FRMP		ENLI	R (N/A)	LNSP		MDP		МРВ		RoL R		RP	
	N	С	N	С	N	С	N	С	N	С	N	С	N	С
CANCELLED	Yes	-	-	-	Yes	-	Yes	-	Yes	-	-	-	Yes	-
COMPLETED	Yes	-	-	-	Yes	-	Yes	-	Yes	-	-	-	Yes	-
OBJECTED	Yes	-	-	-	Yes	-	Yes	-	Yes	-	-	-	Yes	-
PENDING	Yes	-	-	-	Yes	-	Yes	-	Yes	-	-	-	Yes	-
REJECTED	Yes	-	-	-	Yes	-	Yes	-	Yes	-	-	-	Yes	-
REQUESTED	Yes	-	-	-	Yes	-	Yes	-	Yes	-	-	-	Yes	-

^{**} N = New Role, C = Current Role.

13.3 **Change NMI**

13.3.1 Application [5050 5051]

Change Reason Code	Comment
5050 – Change NMI Details	Used where the Current LNSP is required to make a Prospective Change to the set of information in MSATS about a connection point.
5051 – Change NMI Details – Retrospective	Used where the Current LNSP is required to make a Retrospective Change to the information in MSATS about a <i>connection point</i> .

13.3.2 Conditions Precedent

- a. The NMI exists in MSATS.
- b. The NMI Classification Code is SMALL or LARGE.

13.3.3 Initiating Roles

a. A Current LNSP may initiate a Change Request to change a NMI record in MSATS in accordance with section 13.3.4.

13.3.4 LNSP Requirements

The Current LNSP must:

- a. Obtain the NMI Checksum from an approved source.
- b. Confirm that the NMI is a valid NMI for the connection point prior to the Initiation of a Change Request.
- c. Populate an Change Request with the following information:

Change Reason Code	Participant Transaction ID	NMI and NMI Checksum
Its Participant ID	Proposed Change Date	

The Current LNSP may:

d. Populate the Change Request with the following information:

TNI Code	DLF Code	NMI Classification Code
Jurisdiction Code	NMI Status Code	Parent Name
Locality	State	Postcode
Building Name	DPID	Flat Number
Flat Type	Floor Number	Floor Type
House Number	House Number Suffix	Location Descriptor
Lot Number	Street Name	Street Suffix
Street Type		
	Feeder Class	Customer Threshold Code
GNAF PID	Section Number	DP Number
House Number To	Connection Configuration	Shared Isolation Point Flag

 $e. \ \ \ \ For \ Retrospective \ Changes, \ populate \ the \ Change \ Request \ with \ the \ following \ information:$

Actual End Date

13.3.5 Timeframe Rules

When preparing a Change Request, the Current LNSP must choose a Proposed Change Date that lies between the Prospective Period and Retrospective Period, as shown in Table 13-F.

Table 13-F Timeframe Rules

CR 5050 - Change NMI Details

Objection Logging Period (business days)	Objection Clearing Period (business days)	Retrospective Period (business days)	Prospective Period (business days)
0	0	0	65

CR 5051 – Change NMI Details – Retrospective

Objection Logging Period (business days)	Objection Clearing Period (business days)	Retrospective Period (business days)	Prospective Period (business days)
0	0	140	0

Note: An Objection Logging Period of zero means Objections need to be logged by midnight of the business day that the Change Request is submitted.

13.3.6 Objection Rules

The 'Yes' Roles specified in Table 13-G may Object using the Objection Codes indicated against their Roles within the Objection Logging Period specified in Table 13-F.

Table 13-G Objection Rules"

CR 5050 - Change NMI Details

CR 5051 – Change NMI Details – Retrospective



^{**} N = New Role, C = Current Role.

Change Request Status Notification Rules

The Change Request Status Notification Rules are specified in Table 13-H.

Table 13-H Change Request Status Notification Rules"

CR 5050 - Change NMI Details

CR 5051 - Change NMI Details - Retrospective

PARTICIPANT ROLE - Receives Notification of Change



	N	С	N	С	N	С	N	С	N	С	N	С	N	С	N	С
CANCELLED	-	-	-	-	-	Yes	-	Yes	-	-	-	-	-	-	-	-
COMPLETED	-	Yes	-	-	-	Yes	-	Yes	-	Yes	-	-	-	Yes	-	-
OBJECTED	-	-	-	-	-	Yes	-	Yes	-	-	-	-	-	-	-	-
PENDING	-	-	-	-	-	-	-	-	-	-	-	-	-	-	-	-
REJECTED	-	-	-	-	-	Yes		Yes	-	-	-	-	-	-	-	-
REQUESTED	-	-	-		-	-	-	Yes	-	-	-	-	-	-	-	-

^{**} N = New Role, C = Current Role.

Change NMI – Customer Classification Code 13.4

13.4.1 Application [5054 5055]

Change Reason Code	Comment
5054 – Change NMI Details – Customer Classification Code	Used where the Current FRMP is required to make a Prospective Change to the Customer Classification Code. $ \label{eq:Customer} % \begin{center} cen$
5055 – Change NMI Details – Customer Classification Code – Retrospective	Used where the Current FRMP is required to make a Retrospective Change to the Customer Classification Code.

13.4.2 Conditions Precedent

- a. The NMI exists in MSATS.
- b. The NMI Classification Code is SMALL or LARGE.

13.4.3 Initiating Roles

a. A Current FRMP may initiate a Change Request to change a NMI record in MSATS in accordance with section 13.4.4.

13.4.4 FRMP Requirements

The Current FRMP must:

- a. Obtain the NMI Checksum from an approved source.
- b. Confirm that the NMI is a valid NMI for the connection point prior to the Initiation of a Change Request.
- c. Populate a Change Request with the following information:

Change Reason Code	Participant Transaction ID	NMI and NMI Checksum
Its Participant ID	Proposed Change Date	Customer Classification Code

d. For Retrospective Changes, the Current FRMP may populate the Change Request with the:

Actual End Date

13.4.5 **Timeframe Rules**

When preparing a Change Request, the Current FRMP must choose a Proposed Change Date that lies between the Prospective Period and Retrospective Period, as shown in Table 13-I.

Table 13-I Timeframe Rules

CR 5054 – Change NMI Details Customer Classification Code

Objection Logging Period (business days)	Objection Clearing Period (business days)	Retrospective Period (business days)	Prospective Period (business days)
0	0	0	65

CR 5055 – Change NMI Details Customer Classification Code – Retrospective

Objection Logging Period (business days)	Objection Clearing Period (business days)	Retrospective Period (business days)	Prospective Period (business days)
0	0	140	0

13.4.6 **Objection Rules**

Objections are not permitted.

Change Request Status Notification Rules

The Change Request Status Notification Rules are specified in Table 13-J.

Table 13-J Change Request Status Notification Rules**

CR 5054 – Change NMI Details Customer Classification Code

CR 5055 – Change NMI Details Customer Classification Code – Retrospective

PARTICIPANT ROLE – Receives Notification of Change

Status Change	FRIV	1P	ENLR	(N/A)	LNSP		MDP		МРВ		RoLR		RP		DRSF	(N/A)
	N	С	N	С	N	С	N	С	N	С	N	С	N	С	N	С
CANCELLED	-	Yes	-	-	-	-	-	-	-	-	-	-	-	-	-	-
COMPLETED	-	Yes	-	-	-	Yes	-	Yes	-	Yes	-	-	-	Yes	-	-
OBJECTED	-	-	-	-	-	-	-	-	-	-	-	-	-	-	-	-
PENDING	-	Yes	-	-	-	-	-	-	-	-	-	-	-	-	-	-
REJECTED	-	Yes	-	-	-	-	-	-	-	-	-	-	-	-	-	-



^{**} N = New Role, C = Current Role.

13.5 Not used in the NT Procedures

Change NMI Embedded Network – Child 13.6

13.6.1 Application [5060 5061]

Change Reason Code	Comment
5060 – Change NMI Details – Child	Used where the Current ENM is required to make a Prospective change to the information in MSATS about a <i>connection point</i> that is connected to an <i>embedded network</i> .
5061 – Change NMI Details – Child – Retrospective	Used where the Current ENM is required to provide a Retrospective Change to the information in MSATS about a <i>connection point</i> that is connected to an <i>embedded network</i> .

13.6.2 Conditions Precedent

- a. The NMI exists in MSATS.
- b. The NMI Classification Code is SMALL or LARGE.

13.6.3 Initiating Roles

a. A Current ENM may initiate a Change Request to change a NMI record in MSATS in accordance with section <u>13.6.4.</u>

13.6.4 ENM Requirements

The Current ENM must:

- a. Obtain the NMI Checksum from an approved source.
- b. Confirm that the NMI is a valid NMI for the connection point prior to the Initiation of a Change Request.
- c. Populate a Change Request with the following information:

Change Reason Code	Participant Transaction ID	NMI and NMI Checksum
Its Participant ID	Proposed Change Date	

The Current ENM may:

d. Populate the Change Request with the following information:

TNI Code	DLF Code	NMI Classification Code
Jurisdiction Code	NMI Status Code	Parent Name
Child Name	Locality	State
Postcode	Building Name	DPID
Flat Number	Flat Type	Floor Number
Floor Type	House Number	House Number Suffix
Location Descriptor	Lot Number	Street Name
Street Suffix	Street Type	
		Feeder Class
Customer Threshold Code	GNAF PID	Section Number
DP Number	House Number To	Connection Configuration
Shared Isolation Point Flag	House Number To Suffix	Feeder Class

e. For Retrospective Changes, populate the Change Request with the following information:

Actual End Date

13.6.5 Timeframe Rules

When preparing a Change Request, the ENM must choose a Proposed Change Date that lies between the Prospective Period and Retrospective Period, as shown in <u>Table 13-K.</u>

Table 13-K Timeframe Rules

CR 5060 – Change NMI Details – Child

Objection Logging Period (business days)	Objection Clearing Period (business days)	Retrospective Period (business days)	Prospective Period (business days)
0	0	0	65

CR 5061 – Change NMI Details – Child – Retrospective

Objection Logging Period (business days)	Objection Clearing Period (business days)	Retrospective Period (business days)	Prospective Period (<i>business days</i>)
0	0	140	0

13.6.6 Objection Rules

Objections are not permitted.

13.6.7 Change Request Status Notification Rules

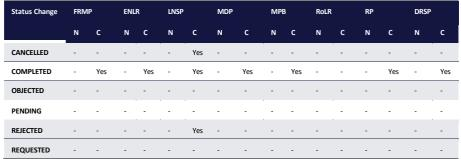
The Change Request Status Notification Rules are specified in Table 13-L.

Table 13-L – Change Request Status Notification Rules**

CR 5060 - Change NMI Details - Child

CR 5061 - Change NMI Details - Child - Retrospective

PARTICIPANT ROLE - Receives Notification of Change



^{**} N = New Role, C = Current Role.

13.7 Change Parent Name

13.7.1 Application [5080 5081]

Change Reason Code	Comment
5080 – Change Parent Name	Used where the Current LNSP is required to apply a Prospective Change to the Parent Name.
5081 – Change Parent Name – Retrospective	Used where the Current LNSP is required to apply a Retrospective Change to the Parent Name.

13.7.2 Conditions Precedent

- a. The NMI exists in MSATS.
- b. The NMI Classification Code is SMALL or LARGE.

13.7.3 Initiating Roles

a. A Current LNSP may initiate a Change Request to change the Parent Name in accordance with section 13.7.4.

13.7.4 LNSP Requirements

The Current LNSP must:

- a. Obtain the NMI Checksum from an approved source.
- b. Confirm that the NMI is a valid NMI for the connection point prior to the Initiation of a Change Request.
- c. Populate the Change Request with the following information:

Change Reason Code	Participant Transaction ID	NMI and NMI Checksum
Its Participant ID	Proposed Change Date	Parent Name

For Retrospective Changes, the Current LNSP may populate the Change Request with the following information:

Actual End Date

13.7.5 Timeframe Rules

When preparing a Change Request, the Current LNSP (as applicable) must choose a Proposed Change Date that lies between the Prospective Period and Retrospective Period, as shown in Table <u>Table 13-M.</u>

Table 13-M Timeframe Rules

CR 5080 - Change Parent Name

Objection Logging Period (business days)	Objection Clearing Period (business days)	Retrospective Period (business days)	Prospective Period (business days)
0	0	0	65

CR 5081 – Change Parent Name – Retrospective

Objection Logging Period (business days)	Objection Clearing Period (business days)	Retrospective Period (business days)	Prospective Period (business days)
0	0	140	0

13.7.6 Objection Rules

Objections are not permitted.

13.7.7 Change Request Status Notification Rules

The Change Request Status Notification Rules are specified in <u>Table 13-N</u>.

Table 13-N – Change Request Status Notification Rules**

CR 5080 – Change Parent Name

CR 5081 – Change Parent Name – Retrospective

PARTICIPANT ROLE – Receives Notification of Change

Status Change	FRM	P	LR		LNSP		MDP		МРВ		RoLR		RP		DRSF	,
	N	С	N	С	N	С	N	С	N	С	N	С	N	С	N	С
CANCELLED	-	Yes	-	-	-	Yes	-	-	-	-	-	-	-	-	-	-
COMPLETED	-	Yes	-	-	-	Yes	-	Yes	-	Yes	-	-	-	Yes	-	Yes
OBJECTED	-	-	-	-	-	-	-	-	-	-	-	-	-	-	-	-
PENDING	-	-	-	-	-	-	-	-	-	-	-	-	-	-	-	-
REJECTED	-	Yes	-	-	-	Yes	-	-	-	-	-	-	-	-	-	-
REQUESTED	-	Yes	-	-	-	Yes	-	-	-	-	-	-	-	-	-	-

^{**} N = New Role, C = Current Role.

Change Defect Information 13.8

13.8.1 13.8.1 Application [5300, 5301]

Change Reason Code	Comment
5300 – Change Defect Information	Used to prospectively: populate the Defect Flag, Originating MC and Defect Type fieldsor; null the Defect Flag, Originating MC and Defect Type fields or; null the LMRP field by the MC
5301 – Change Defect Information- retrospective	Used to retrospectively: • populate the Defect Flag, Originating MC and Defect Type fieldsor; • null the Defect Flag, Originating MC and Defect Type fields or; • null the LMRP field by the MC

13.8.2 Conditions Precedent

- a. The NMI exists in MSATS.
- b. The NMI Classification Code is SMALL or LARGE.

13.8.3 13.8.3 Initiating Roles

The MC may initiate a Change Request to change relevant fields in accordance with section 13.8.4

13.8.4 13.8.4 MC Requirements

The MC must populate a Change Request with the following information:

Change Reason Code	Participant Transaction ID	NMI and NMI Checksum
Its Participant ID	Proposed Change Date	Defect Flag
Originating MC	Defect Type	

The MC may null the below fields in this Change Request:

Defect Flag	LMRP	Defect Type
Originating MC		

13.8.5 13.8.5 Timeframe Rules

When preparing a Change Request, the MC must choose, for the identified Change Reason Codes, a Proposed change Date that lies between the Prospective Period and Retrospective Period, as shown in Table 13-AB

Table 13-AB Timeframe Rules

CR 5300 - Change Defect Information

Objection Logging Period (business days)	Objection Clearing Period (business days)	Retrospective Period (business days)	Prospective Period (business days)
0	0	0	65

CR 5301 – Change Defect Information – Retrospective

Objection Logging Period (business days)	Objection Clearing Period (business days)	Retrospective Period (business days)	Prospective Period (business days)
0	0	130	0

13.8.6 **13.8.6 Objection Rules**

Objections are not permitted.

13.8.7 Change Request Status Notification Rules

The Change Request Status Notification Rules for the Change Reason Codes are specified in Table 13-AC

Table 13-AC Change Request Status Notification Rules**

CR 5300 – Change Defect Information

CR 5301 – Change Defect Information – Retrospective

PARTICIPANT ROLE – Receives Notification of Change

Status Change	FRI	ИP	ENLR		LNSP		MDP		МРВ		MPC		RP		DRSF	,
	N	С	N	С	N	С	N	С	N	С	N	С	N	С	N	С
CANCELLED	-	-	-	-	-	-	-	-	-	-	-	-	-	Yes	-	-
COMPLETED	-	Yes	-	-	-	-	-	-	-	-	-	-	-	Yes	-	-
OBJECTED	-	-	-	-	-	-	-	-	-	-	-	-	-	-	-	-
PENDING	-	-	-	-	-	-	-	-	-	-	-	-	-	Yes	-	-
REJECTED	-	-	-	-	-	-	-	-	-	-	-	-	-	Yes		-
REQUESTED	-	-	-	-	-	-	-	-	-	-	-	-	-	Yes	-	-

^{**} N = New Role, C = Current Role.

Change Role – Change Requests 14

14.1 **Change LNSP**

14.1.1 Application [6100 6110]

Change Reason Code	Comment
6100 – Change LNSP	Used where the New LNSP is required (either by a regulatory change or due to an error in the NMI Master Record) to apply a Prospective Change to the name of the Current LNSP in MSATS
6110 – Change LNSP – Retrospective	Used where the New LNSP is required (either by a regulatory change or due to an error in the NMI Master Record) to apply a Retrospective Change to the name of the Current LNSP in MSATS.

14.1.2 Conditions Precedent

- a. The NMI exists in MSATS.
- b. The NMI Classification Code is SMALL or LARGE.

14.1.3 Initiating Roles

A New LNSP may initiate a Change Request to change an LNSP in MSATS in accordance with section <u>14.1.4.</u>

14.1.4 LNSP Requirements

The New LNSP must:

- a. Obtain the NMI Checksum from an approved source.
- b. Confirm that the NMI is a valid NMI for the connection point prior to the Initiation of a Change Request.
- c. Populate a Change Request with the following information:

Change Reason Code	Participant Transaction ID	NMI and NMI Checksum
Its Participant ID	Proposed Change Date	

d. Nominate itself as the New LNSP.

The New LNSP may:

e. populate the Change Request with the following information

TNI Code	DLF Code	NMI Classification Code
Jurisdiction Code		

f. for Retrospective Changes, populate the Change Request with:

Actual End Date

14.1.5 Timeframe Rules

When preparing a Change Request, the New LNSP must choose a Proposed Change Date that lies between the Prospective Period and Retrospective Period, as shown in Table 14-A.

Table 14-A Timeframe Rules

CR 6100 - Change LNSP

Objection Logging Period (business days)	Objection Clearing Period (business days)	Retrospective Period (business days)	Prospective Period (business days)
1	20	0	65

CR 6110 – Change LNSP – Retrospective

Objection Logging Period (business days)	Objection Clearing Period (business days)	Retrospective Period (business days)	Prospective Period (business days)
1	20	130	0

14.1.6 Objection Rules

The 'Yes' Roles specified in <u>Table 14-B</u> may Object using the Objection Codes indicated against their Roles within the Objection Logging Period specified in <u>Table 14-A.</u>

Table 14-B Objection Rules**

CR 6100 – Change LNSP

Objection Code	NMI	Jur'n	FRIV	IP	LR		MDI	P	МРЕ	;	RoL	R	RP		LNSF	•
	Class		N	С	N	С	N	С	N	С	N	С	N	С	N	С
BADDATA	ALL	ALL	-	-	-	-	-	-	-	-	-	-	-	-	-	Yes
NOTRESP	ALL	ALL	-	-	-	-	-	-	-	-	-	-	-	-	-	Yes

CR 6110 - Change LNSP - Retrospective

Objection Code	NMI	Jur'n	FRN	ΊP	LR		MD	P	MP	В	RoL	R	RP		LNS	Р
	Class		N	С	N	С	N	С	N	С	N	С	N	С	N	С
BADDATA	ALL	ALL	-	-	-	-	-	-	-	-	-	-	-	-	-	Yes
NOTRESP	ALL	ALL	-	-	-	-	-	-	-	-	-	-	-	-	-	Yes
RETRO	ALL	ALL	-	-	-	-	-	-	-	-	-	-	-	-	-	Yes
	•									•						

^{**} N = New Role, C = Current Role.

14.1.7 Change Request Status Notification Rules

The Change Request Status Notification Rules are specified in Table 14-C.

Table 14-C Change Request Status Notification Rules**

CR 6100 – Change LNSP

CR 6110 – Change LNSP – Retrospective

PARTICIPANT ROLE – Receives Notification of Change

Status Change	FRM	Р	ENLF	R (N/A)	LNSP		MDP		МРВ		RoLR		RP		DRS	P (N/A)
	N	С	N	С	N	С	N	С	N	С	N	С	N	С	N	С
CANCELLED	-	-	-	-	Yes	Yes	-	Yes	-	-	-	-	-	-	-	-
COMPLETED	-	Yes	-	-	Yes	Yes	-	Yes	-	Yes	-	-	-	Yes	-	-
OBJECTED	-	-	-	-	Yes	Yes	-	Yes	-	-	-	-	-	-	-	-
PENDING	-	-	-	-	Yes	Yes	-	Yes	-	-	-	-	-	-	-	-
REJECTED	-	-	-	-	Yes	Yes	-	Yes	-	-	-	-	-	-	-	-
REQUESTED	-	-	-	-	Yes	Yes	-	Yes	-	-	-	-	-	-	-	-

^{**} N = New Role, C = Current Role.

14.2 Change MDP

14.2.1 Application [6200 6210]

Change Reason Code	Comment
6200 – Change MDP	Used where the Current FRMP or Current MC is required to apply a Prospective Change to the name of the Current MDP
6210 – Change MDP – Retrospective	Used where the Current FRMP or Current MC is required to apply a Retrospective Change to the name of the Current MDP.

14.2.2 Conditions Precedent

- a. The NMI details exist in MSATS
- b. The NMI Classification Code is SMALL or LARGE .

14.2.3 Initiating Roles

The Current FRMP or Current MC may initiate a Change Request to change a MDP in MSATS in accordance with section 14.2.4.

FRMP/Current MC Requirements

The Current FRMP or Current MC (as applicable) must:

- a. Obtain the NMI Checksum from an approved source.
- b. Confirm that the NMI is a valid NMI for the connection point prior to the Initiation of a Change Request.
- c. Populate a Change Request with the following information:

Change Reason Code	Participant Transaction ID	NMI and NMI Checksum
Participant ID	Proposed Change Date	MDP

The Current FRMP or Current MC (as applicable) may:

d. For Retrospective Changes, populate the Change Request with

Actual End Date

14.2.5 MDP Requirements

On receipt of a Data Request for CR 6200, the MDP must initiate a Change Request to provide the Actual Change Date.

14.2.6 Timeframe Rules

When preparing a Change Request, the Current FRMP or Current MC (as applicable) must choose a Proposed Change Date that lies between the Prospective Period and Retrospective Period, as shown in Table 14-D.

CR 6200 - Change MDP

Objection Logging Period (business days)	Objection Clearing Period (business days)	Retrospective Period (business days)	Prospective Period (<i>business days</i>)
1	20	0	65

CR 6210 - Change MDP - Retrospective

Objection Logging Period (business days)	Objection Clearing Period (business days)	Retrospective Period (business days)	Prospective Period (business days)
1	20	130	0

14.2.7 Objection Rules

The 'Yes' Roles specified in Table 14-D may Object using the Objection Codes indicated against their Roles within the Objection Logging Period specified in Table 14-D

Table 14-D Objection Rules**

CR 6200 - Change MDP

Objection Code	NMI	Jur'n	FRIV	IP	LR		MDP		MPE	3	RoLi	₹	RP		LNS	P
Code	Class		N	С	N	С	N	С	N	С	N	С	N	С	N	С
BADPARTY	LARGE	ALL	-	-	-	-	-	-	-	-	-	-	-	Yes	-	-
DATEBAD	ALL	ALL	-	-	-	-	Yes	Yes	-	-	-	-	-	-	-	-
DECLINED	ALL	ALL	-	-	-	-	Yes	-	-	-	-	-	-	-	-	-
NOTRESP	ALL	ALL	-	-	-	-	-	Yes	-	-	-	-	-	-	-	-

^{**} N = New Role, C = Current Role.

CR 6210 - Change MDP - Retrospective

Objection Code	NMI	Jur'n	FRM	IP	LR		MDP		MPE	;	RoLF	ł	RP		LNSF	,
Code	Class		N	С	N	С	N	С	N	С	N	С	N	С	N	С
BADDATA	SMALL	NSW VIC SA	-	-	-	-	Yes	Yes	-	-	-	-	-	-	-	-
BADDATA	LARGE	ALL	-	-	-	-	Yes	Yes	-	-	-	-	-	-	-	-
BADPARTY	LARGE	ALL	-	-	-	-	-	-	-	-	-	-	-	Yes	-	-
DATEBAD	ALL	ALL	-	-	-	-	Yes	Yes	-	-	-	-	-	-	-	-
DECLINED	ALL	ALL	-	-	-	-	Yes	-	-	-	-	-	-	-	-	-
NOTRESP	ALL	ALL	-	-	-	-	-	Yes	-	-	-	-	-	-	-	-

^{**} N = New Role, C = Current Role.

14.2.8 Change Request Status Notification Rules

The Change Request Status Notification Rules are specified in Table 14-E.

Table 14-E Change Request Status Notification Rules**

CR 6200 – Change MDP

CR 6210 - Change MDP - Retrospective

PARTICIPANT ROLE – Receives Notification of Change

Status Change	FRM	Р	ENLF	R (N/A)	LNSP	,	MDP		МРВ	;	RoLF	t	RP		DRSI	P (N/A)
	N	С	N	С	N	С	N	с	N	С	N	С	N	С	N	С
CANCELLED	-	Yes	-	-	-	-	Yes	Yes	-	-	-	-	-	Yes	-	-
COMPLETED	-	Yes	-	-	-	Yes	Yes	Yes	-	Yes	-	-	-	Yes	-	-
OBJECTED	-	Yes	-	-	-	-	Yes	Yes	-	-	-	-	-	Yes	-	-
PENDING	-	Yes	-	-	-	-	Yes	Yes	-	-	-	-	-	Yes	-	-
REJECTED	-	Yes	-	-	-	-	-	-	-	-	-	-	-	Yes	-	-
REQUESTED	-	Yes	-	-	-	-	Yes	Yes	-	-	-	-	-	Yes	-	-

^{**} N = New Role, C = Current Role.

Change MC 14.3

14.3.1 Application [6300 6301]

Change Reason Code	Comment
6300 – Change MC	Used where the New MC or Current FRMP is required to apply a Prospective Change to the Current MC.
6301 – Change MC – Retrospective	Used where the New MC or Current FRMP is required to apply a Retrospective Change to the Current MC.

14.3.2 Conditions Precedent

- a. The NMI exists in MSATS.
- b. The NMI Classification Code is SMALL or LARGE .

14.3.3 Initiating Roles

c. A New MC (where the NMI Classification Code for a NMI is Large) or Current FRMP (for any NMI) may initiate a Change Request to change the MC in MSATS in accordance with section $\underline{14.3.4.}$

14.3.4 MC/Current FRMP Requirements

The New MC/Current FRMP must:

- a. Obtain the NMI Checksum from an approved source.
- b. Confirm that the NMI is a valid NMI for the connection point prior to the Initiation of a Change Request.
- c. Populate a Change Request with the following information:

Change Reason Code Pa	articipant Transaction ID	NMI and NMI Checksum
-----------------------	---------------------------	----------------------

Proposed Change Date

d. Nominate the New MC.

The New MC/Current FRMP may:

e. For Retrospective Changes, populate the Change Request with the following information:

Actual End Date

14.3.5 Timeframe Rules

When preparing a Change Request, the New MC/Current FRMP must choose a Proposed Change Date that lies between the Prospective Period and Retrospective Period, as shown in <u>Table 14-F.</u>

Table 14-F Timeframe Rules

CR 6300 - Change MC

Objection Logging Period (business days)	Objection Clearing Period (business days)	Retrospective Period (business days)	Prospective Period (<i>business days</i>)
1	20	0	65

CR 6301 - Change MC - Retrospective

Objection Logging Period (business days)	Objection Clearing Period (business days)	Retrospective Period (business days)	Prospective Period (business days)
1	20	130	0

14.3.6 Objection Rules

The 'Yes' Roles specified in <u>Table 14-G</u> may Object using the Objection Codes indicated against their Roles within the Objection Logging Period specified in <u>Table 14-F.</u>

Table 14-G Objection Rules**

CR 6300 - Change MC

Objection Code	NMI	Jur'n	FRI	MP	LR		MDI	Р	MPI	3	RoLi	₹	RP		LNSP	
Code	Class		N	С	N	С	N	С	N	С	N	С	N	С	N	С
BADPARTY	SMALL	VIC	-	-	-	-	-	-	-	-	-	-	-	Yes	-	-
CONTRACT	LARGE	ALL	-	-	-	-	-	-	-	-	-	-	-	Yes	-	-
DECLINED	ALL	ALL	-	-	-	-	-	-	-	-	-	-	Yes	-	-	-

^{**} N = New Role, C = Current Role.

CR 6301 - Change MC - Retrospective

Objection Code	NMI	Jur'n	FRI	MP	LR		MDF	•	MPE		RoLF	₹	RP		LNSP	
Code	Class		N	С	N	С	N	С	N	С	N	С	N	С	N	С
BADPARTY	SMALL	VIC	-	-	-	-	-	-	-	-	-	-	-	Yes	-	-
DECLINED	ALL	ALL	-	-	-	-	-	-	-	-	-	-	Yes	-	-	-
RETRO	ALL	ALL	-	Yes	-	-	-	-	-	-	-	-	-	Yes	-	-

^{**} N = New Role, C = Current Role.

14.3.7 Change Request Status Notification Rules

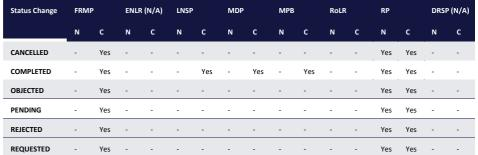
The Change Request Status Notification Rules are specified in <u>Table 14-H.</u>

Table 14-H Change Request Status Notification Rules**

CR 6300 – Change MC

CR 6301 - Change MC - Retrospective

PARTICIPANT ROLE - Receives Notification of Change



^{**} N = New Role, C = Current Role.

14.4 Change ENLR - Child NMI

14.4.1 Application [6421]

Change Reason Code	Comment
6421 – Change ENLR – Child NMI – Retrospective	Used where the New ENLR for a Child NMI is required (due to an error in the NMI Master Record) to apply a Retrospective Change to the name of the Current ENLR.

14.4.2 Conditions Precedent

- a. The NMI exists in MSATS.
- b. The NMI Classification Code is SMALL or LARGE.
- c. The New LR for the child connection point must be the FRMP of the Parent NMI.

14.4.3 Initiating Roles

A New ENLR may initiate a Change Request to change a ENLR in MSATS in accordance with section 14.4.4.

14.4.4 LR Requirements

The New ENLR must:

- a. Obtain the NMI Checksum from an approved source.
- b. Confirm that the NMI is a valid NMI for the connection point prior to the Initiation of a Change Request.
- c. Populate a Change Request with the following information:

Change Reason Code	Participant Transaction ID	NMI and NMI Checksum
Its Participant ID	Proposed Change Date	

a. Nominate itself as the New ENLR.

The New LR may populate the Change Request with the following information:

Actual End Date

14.4.5 Timeframe Rules

When preparing a Change Request, the New ENLR must choose a Proposed Change Date that lies between the Prospective Period and Retrospective Period, as shown Table 14-1.

Table 14-I Timeframe Rules

CR 6421 - Change ENLR Child NMI - Retrospective

Objection Clearing Period (business days) Objection Logging Period (business days) Retrospective Period **Prospective Period** (business days) (business days)

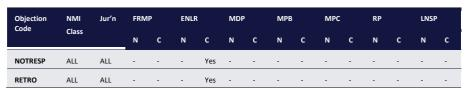
SMALL NMI	LARGE NMI	SMALL NMI	LARGE NMI		
1	1	10	20	130	0

14.4.6 Objection Rules

The 'Yes' Roles specified in Table 14-J may Object using the Objection Codes indicated against their Roles within the Objection Logging Period specified in Table 14-I.

Table 14-J Objection Rules**

CR 6421 - Change ENLR Child NMI - Retrospective



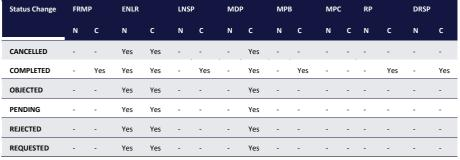
^{**} N = New Role, C = Current Role.

14.4.7 Change Request Status Notification Rules

The Change Request Status Notification Rules are specified in Table 14-K.

Table 14-K Change Request Status Notification Rules**

 ${\sf CR~6421-Change~ENLR~Child~NMI-Retrospective~PARTICIPANT~ROLE-Receives~Notification~of~Change}$



^{**} N = New Role, C = Current Role.

14.5 Change ROLR

14.5.1 Application [6500 6501]

Change Reason Code	Comment
6500 – Change RoLR	Used where the New RoLR is required (either by a regulatory change or due to an error in the NMI Master Record) to apply a Prospective Change to the name of the Current RoLR.
6501 – Change RoLR – Retrospective	Used where the New RoLR is required (either by a regulatory change or due to an error in the NMI Master Record) to apply a Retrospective Change to the name of the Current RoLR.

14.5.2 Conditions Precedent

- a. The NMI exists in MSATS.
- b. The NMI Classification Code is SMALL or LARGE .

14.5.3 Initiating Roles

A New RoLR may initiate a Change Request to change a RoLR in accordance with section $\underline{14.5.4.}$

ROLR Requirements

The New RoLR must:

- a. Obtain the NMI Checksum from an approved source.
- b. Confirm that the NMI is a valid NMI for the connection point prior to the Initiation of a Change Request.
- c. Populate a Change Request with the following information:

Change Reason Code	Participant Transaction ID	NMI and NMI Checksum
Its Participant ID	Proposed Change Date	

a. Nominate itself as the New RoLR.

The New RoLR may, for Retrospective Changes, populate the Change Request with the following information:

Actual End Date

14.5.5 Timeframe Rules

The Timeframe Rules are shown in the Table 14-L.

Table 14-L Timeframe Rules

CR 6500 – Change RoLR

Objection Logg (business days		Objection Clea (business days		Retrospective Period (business days)	Prospective Period (business days)		
SMALL NMI	LARGE NMI	SMALL NMI	LARGE NMI				
0	0	0	0	0	65		

CR 6501 – Change RoLR – Retrospective

Objection Logg (business days)		Objection Clear (business days)		Retrospective Period (business days)	Prospective Period (business days)
SMALL NMI	LARGE NMI	SMALL NMI	LARGE NMI		
0	0	0	0	130	0

14.5.6 Objection Rules

Objections are not permitted.

14.5.7 Change Request Status Notification Rules

The Change Request Status Notification Rules are specified in <u>Table 14-M.</u>

Table 14-M – Change Request Status Notification Rules**

CR 6500 - Change RoLR

CR 6501 – Change RoLR – Retrospective PARTICIPANT ROLE – Receives Notification of Change

Status Change	FRMI	Р	ENLF	R (N/A)	LNSP		MDP		МРВ		RoLR		RP		DRSF	(N/A)
	N	С	N	С	N	С	N	С	N	С	N	С	N	С	N	С
CANCELLED	-	-	-	-	-	-	-	-	-	-	Yes	Yes	-	-	-	-
COMPLETED	-	Yes	-	-	-	Yes	-	Yes	-	Yes	Yes	Yes	-	Yes	-	-
OBJECTED	-	-	-	-	-	-	-	-	-	-	Yes	Yes	-	-	-	-
PENDING	-	-	-	-	-	-	-	-	-	-	Yes	Yes	-	-	-	-
REJECTED	-	-	-	-	-	-	-	-	-	-	Yes	Yes	-	-	-	-
REQUESTED	-	-	-	-	-	-	-	-	-	-	Yes	Yes	-	-	-	-

^{**} N = New Role, C = Current Role.

14.6 Change MPB or MPC or Both

14.6.1 Application [6700 6701]

Change Reason Code	Comment
6700 – Change MPB or MPC or both	Used where the Current MC is required to provide a Prospective Change to the Current MPB or MPC or both.
6701 – Change MPB or MPC or both – Retrospective	Used where the Current MC is required to provide a Retrospective Change the Current MPB or MPC or both.

14.6.2 Conditions Precedent

- a. The NMI exists in MSATS.
- b. The NMI Classification Code is SMALL or LARGE.

14.6.3 Initiating Roles

a. A Current MC may initiate a Change Request to change an MPB or MPC or both in accordance with section 14.6.4.

14.6.4 MC Requirements

The Current MC must:

- a. Obtain the NMI Checksum from an approved source.
- b. Confirm that the NMI is a valid NMI for the connection point prior to the Initiation of a Change Request.
- c. Populate a Change Request with the following information:

Change Reason Code	Participant Transaction ID	NMI and NMI Checksum
Its Participant ID	Proposed Change Date	
Populate the Change Request w	ith at least one of the following	information:
МРВ	MPC	

The Current MC may:

(d) For Retrospective Changes, populate the Change Request with the following information:

Actual End Date

14.6.5 MDP Requirements

On receipt of a Data Request for Change Reason Code 6700, the MDP must initiate a Change Request to provide the Actual Change Date.

14.6.6 Timeframe Rules

When preparing a Change Request, the Current MC must choose a Proposed Change Date that lies between the Prospective Period and Retrospective Period, as shown in <u>Table 14-N.</u>

Table 14-N Timeframe Rules

CR 6700 - Change MP

Objection Logging Period (business days)	Objection Clearing Period (business days)	Retrospective Period (business days)	Prospective Period (business days)
1	20	0	65

CR 6701 – Change MP – Retrospective

Objection Logging Period (business days)	Objection Clearing Period (business days)	Retrospective Period (business days)	Prospective Period (business days)
1	20	130	0

14.6.7 Objection Rules

The 'Yes' Roles specified in <u>Table 14-O</u> may Object using the Objection Codes indicated against their Roles within the Objection Logging Period specified in <u>Table 14-N</u>.

Table 14-O Objection Rules**

CR 6700 – Change MP

CR 6701 – Change MP – Retrospective

Objection	Code		FRMP		LR	LR		MDP		МРВ		RoLR		RP		,
code	Class		N	С	N	С	N	С	N	С	N	С	N	С	N	С
DATEBAD	ALL	ALL	-	-	-	-	-	Yes	-	-	-	-	-	-	-	-
DECLINED	ALL	ALL	-	-	-	-	-	-	Yes	-	-	-	-	-	-	-
NOTAPRD	ALL	ALL	-	-	-	-	-	-	-	-	-	-	-	-	-	Yes

^{**} N = New Role, C = Current Role.

14.6.8 Change Request Status Notification Rules

The Change Request Status Notification Rules are specified in Table 14-P.

Table 14-P Change Request Status Notification Rules**

CR 6700 - Change MP

CR 6701 – Change MP – Retrospective

PARTICIPANT ROLE - Receives Notification of Change

Status Change	FRN	ΊP	ENLF	NLR (N/A) LN		LNSP MI		MDP MPB		3 RoLF		RoLR		RP		DRSP (N/A)	
	N	С	N	С	N	С	N	С	N	С	N	С	N	С	N	С	
CANCELLED	-	-	-	-	-	Yes	-	Yes	Yes	Yes	-	-	-	Yes	-	-	
COMPLETED	-	Yes	-	-	-	Yes	-	Yes	Yes	Yes	-	-	-	Yes	-	-	
OBJECTED	-	-	-	-	-	Yes	-	Yes	Yes	Yes	-	-	-	Yes	-	-	
PENDING	-	-	-	-	-	-	-	Yes	Yes	Yes	-	-	-	Yes	-	-	
REJECTED	-	-	-	-	-	Yes	-	Yes	Yes	Yes	-	-	-	Yes	-	-	
REQUESTED	-	-	-	-	-	Yes	-	Yes	Yes	Yes	-	-	-	Yes	-	-	

^{**} N = New Role, C = Current Role.

14.7 Change Multiple Roles

14.7.1 Application [6800 6801]

Change Reason Code	Comment
6800 – Change Multiple Roles	Used where the Current FRMP or Current MC is required to provide concurrent Prospective Changes to one or more Roles.
6801 – Change Multiple Roles – Retrospective	Used where the Current FRMP or Current MC is required to provide concurrent Retrospective Changes to one or more Roles.

14.7.2 Conditions Precedent

- a. The NMI exists in MSATS.
- b. The NMI Classification Code is SMALL or LARGE.
- c. The date of the change of MC, MDP, MPB or MPC will be the Actual Change Date.

14.7.3 Initiating Roles

- a. A Current FRMP may initiate a Change Request to change any or all of the MC, MDP, MPB and MPC in MSATS in accordance with section <u>14.7.4.</u>
- b. A Current MC may initiate a Change Request to change any or all of the MDP, MPB and MPC in MSATS in accordance with section <u>14.7.5.</u>

14.7.4 FRMP Requirements

The FRMP must:

- a. Obtain the NMI Checksum from an approved source.
- b. Confirm that the NMI is a valid NMI for the connection point prior to the Initiation of a Change Request.
- c. Populate a Change Request with the following information:

•	•	
Participant ID	Proposed Change Date	
d. Populate a Change Request	with one or more of the followir	ng:
MDP	MPB	MPC
RP		
The FRMP may:		
e. For Retrospective Changes,	populate the Change Request wi	ith the following information:
Actual End Date		

NMI and NMI Checksum

Participant Transaction ID

14.7.5 MC Requirements

The MC must:

Change Reason Code

- a. Obtain the NMI Checksum from an approved source.
- b. Confirm that the NMI is a valid NMI for the connection point prior to the Initiation of a Change Request.
- c. Populate a Change Request with the following information:

Change Reason Code	Participant Transaction ID	NMI and NMI Checksum
Participant ID	Proposed Change Date	
d. Populate a Change Request	with one or more of the followir	g.
MDP	МРВ	MPC
e. The MC may, for Retrospect	ive Changes, populate the Chang	ge Request with the following information:
Actual End Date		

14.7.6 MDP Requirements

The MDP must:

- a. On receipt of a Data Request for Change Reason Code 6800 initiate a Change Request to provide the Actual Change Date.
- b. For Prospective Changes that do not require a Meter Reading, provide the Actual Change Date within 2 days of the Proposed Change Date being reached.
- c. For changes that require a Meter Reading, provide the Actual Change Date within 2 days of the Meter Reading.

14.7.7 Timeframe Rules

When preparing a Change Request, the Current MC or Current FRMP (as applicable) must choose a Proposed Change Date that lies between the Prospective Period and Retrospective Period, as shown in Table 14-Q.

Table 14-Q Timeframe Rules

CR 6800 - Change Multiple Roles

Objection Logging Period (business days)	Objection Clearing Period (business days)	Retrospective Period (business days)	Prospective Period (business days)
1	20	0	65

CR 6801 – Change Multiple Roles — Retrospective

Objection Logging Period (business days)	Objection Clearing Period (business days)	Retrospective Period (business days)	Prospective Period (business days)
1	20	130	0

14.7.8 Objection Rules

The 'Yes' Roles specified in Table 14-V may Object using the Objection Codes indicated against their Roles within the Objection Logging Period specified in Table 14-Q.

Table 14-R Objection Rules**

CR 6800 – Change Multiple Roles

Objection Code	NMI	Jur'n	FRIV	ΊP	LR		MDP		МРВ		MPC		RP		LNSP	
Class	Class		N	С	N	С	N	С	N	С	N	С	N	С	N	С
BADPARTY	ALL	ALL	-		-	-	-	-	-	-	-	-	-	Yes	-	-
CONTRACT	LARGE	ALL	-	-	-	-	-	-	-	-	-	-	-	Yes	-	-
DATEBAD	ALL	ALL	-	-	-	-	Yes	Yes	-	-	-	-	-	-	-	-
DECLINED	ALL	ALL	-	-	-	-	Yes	-	Yes	-	Yes	-	Yes	-	-	-
NOACC	ALL	ALL	-	-	-	-	Yes	Yes	Yes	Yes	Yes	Yes	-	-	-	-
NOTAPRD	ALL	ALL	-	-	-	-	-	-	-	-	-	-	-	-	-	Yes
NOTRESP	ALL	ALL	-	-	-	-	-	Yes	-	Yes	-	Yes	-	-	-	-

^{**} N = New Role, C = Current Role.

CR 6801 – Change Multiple Roles – Retrospective

C-d-	NMI	Jur'n	FRN	1P	LR		MDP		МРВ		МРС		RP		LNSP	,
	Class		N	С	N	С	N	С	N	С	N	С	N	С	N	С
BADDATA	ALL	ALL	-	-	-	-	Yes	Yes	-	-	-	-	-	-	-	-
BADPARTY	ALL	ALL	-	-	-	-	-	-	-	-	-	-	-	Yes	-	-
CONTRACT	LARGE	ALL	-	-	-	-	-	-	-	-	-	-	-	Yes	-	-
DATEBAD	ALL	ALL	-	-	-	-	Yes	Yes	-	-	-	-	-	-	-	-
DECLINED	ALL	ALL	-	-	-	-	Yes	-	Yes	-	Yes	-	Yes	-	-	-
NOTAPRD	ALL	ALL	-	-	-	-	-	-	-	-	-	-	-	-	-	Yes
NOTRESP	ALL	ALL	-	-	-	-	-	Yes	-	Yes	-	Yes	-	-	-	-
RETRO	ALL	ALL	-	-	-	-	-	-	-	-				Yes	-	-

14.7.9 Change Request Status Notification Rules

The Change Request Status Notification Rules are specified in <u>Table 14-S</u>.

Table 14-S – Change Request Status Notification Rules**

CR 6800 – Change Multiple Roles

CR 6801 – Change Multiple Roles – Retrospective

PARTICIPANT ROLE – Receives Notification of Change

Status Change	FRI	MP	ENL	R (N/A)	LNSF	,	MDP		МРВ		МРС		RP		DRS	P (N/A)
	N	С	N	С	N	С	N	С	N	С	N	С	N	С	N	С
CANCELLED	-	Yes	-	-	-	Yes	-	-								
COMPLETED	-	Yes	-	-	-	Yes	-	-								
OBJECTED	-	Yes	-	-	-	Yes	-	-								
PENDING	-	Yes	-	-	-	-	Yes	-	-							
REJECTED	-	Yes	-	-	-	-	-	-	-	-	-	-		Yes	-	-
REQUESTED	-	Yes	-	-	-	Yes	-	-								

^{**} N = New Role, C = Current Role.

15 Not used in the NT Procedures

16 **AEMO Only – Change Requests**

16.1 **AEMO-Initiated Standing Data Updates**

16.1.1 Application [5100 5101]

Change Reason Code	Comment					
5100 – Correct NMI Master Data – (AEMO Only)	Used where AEMO identifies a requirement for an urgent Prospective Change (i.e., in less time than it would take to change that data item because of the allowance for an Objection Logging Period) to MSATS data about a connection point or where several data items that normally can't be changed in the same transaction must be changed at the same time.					
5101 – Correct NMI Master Data – Retrospective (AEMO Only)	Used where AEMO identifies a requirement for an urgent Retrospective Change (i.e., in less time than it would take to change that data item because of the allowance for an Objection Logging Period) to MSATS data about a connection point or where several data items that normally can't be changed in the same transaction must be changed at the same time.					

16.1.2 Conditions Precedent

- a. The NMI exists in MSATS.
- b. The NMI Classification Code is SMALL or LARGE.

16.1.3 Initiating Roles

a. AEMO may initiate a Change Request to create a NMI record in accordance with section $\underline{16.1.4.}$

16.1.4 AEMO Requirements

AEMO must:

- a. Obtain the NMI Checksum from an approved source.
- b. Confirm that the NMI is a valid NMI for the connection point prior to the Initiation of a Change Request.
- c. Populate a Change Request with the following information:

Change Reason Code	Participant Transaction ID	NMI and NMI Checksum
Its Participant ID	Proposed Change Date	

AEMO may:

d. Populate the Change Request with values for the following fields (as applicable):

TNI Code	DLF Code	Jurisdiction Code
NMI Status Code	NMI Classification Code	FRMP
LNSP	LR	RP
МРВ	MDP	MPC
RoLR	NSP2	DRSP
TNI Code 2	Locality	State
Postcode	Building Name	Feeder Class
DPID	Flat Number	Flat Type
Floor Number	Floor Type	House Number
House Number Suffix	Location Descriptor	Lot Number
Street Name	Street Suffix	Street Type
TNI Code	DLF Code	Jurisdiction Code
Child Name	Parent Name	Aggregate Flag
Customer Classification Code	Customer Threshold Code	Connection Configuration
Shared Isolation Point Flag	GNAF PID	House Number To
Section Number	DP Number	Meter Malfunction Exemption Number
Meter Malfunction Exemption Expiry Date	House Number To Suffix	LMRP
Defect Flag	Defect Type	Originating MC
Building Name2		

e. Not used in the NT Procedures:

 $f. \quad \hbox{Populate the Change Request with the following information for each meter:} \\$

Meter Serial ID (at least one)	Metering Installation Type Code	Meter Register Status Code
Meter Hazard	NSRD	Meter Location
Meter Read Type	Meter Use	Meter Manufacturer
Meter Model	Test Result	Last Test Date
Current Transformer Location	Current Transformer Type	Current Transformer Ratio (Available)
Current Transformer Accuracy Class	Current Transformer Test	Current Transformer Ratio (Connected)

Current Transformer Test Date	Voltage Transformer Location	Voltage Transformer Type
Voltage Transformer Ratio (Available and Connected)	Voltage Transformer Accuracy Class	Voltage Transformer Test
Voltage Transformer Test Date	GPS Coordinates - Latitude	GPS Coordinates – Longitude

g. Populate the Change Request with the following information for each register:

Register ID (at least one for each meter)	Register Identifier Status Code (for each register)	Network Tariff Code
Actual/Cumulative Indicator (for each register)	Controlled Load Indicator (for each register)	Network Tariff Code Additional Information
MDM Contributory Suffix (this can also be supplied by the MDP)		
Time of Day Code (for each register)	Dial Format (for each register)	Multiplier Value (for each register)
Unit of Measure Code (for each register)		

h. For Retrospective Changes, populate the Change Request with the following information:

Actual End Date

16.1.5 Timeframe Rules

When preparing a Change Request, AEMO must choose a Proposed Change Date that lies between the Prospective Period and Retrospective Period, as shown in Table 16-A.

Table 16-A1 Timeframe Rules

CR 5100 - Correct NMI Master Data - (AEMO Only)

Objection Logging Period (business days)	Objection Clearing Period (business days)	Retrospective Period (business days)	Prospective Period (business days)
0	0	0	65

CR 5101 - Correct NMI Master Data - Retrospective (AEMO Only)

Objection Logging Period (business days)	Objection Clearing Period (business days)	Retrospective Period (business days)	Prospective Period (business days)
1	20	150	0

16.1.6 Objection Rules

Objections are not permitted.

Change Request Status Notification Rules

The Change Request Status Notification Rules are specified in Table 16-B.

Table 16-B Change Request Status Notification Rules**

CR 5100 - Correct NMI Master Data - (AEMO Only)

CR 5101 – Correct NMI Master Data – Retrospective (AEMO Only)

PARTICIPANT ROLE - Receives Notification of Change

Status Change	FRMI	P	ENLF	R (N/A)	LNSP		MDP		МРВ		RoLR		RP		NSP2	2 (N/A)	DRSI	P (N/A)
	N	С	N	С	N	С	N	С	N	С	N	С	N	С	N	С	N	С
CANCELLED	-	-	-	-	-	-	-	-	-	-	-	-	-	-	-	-	-	-
COMPLETED	Yes	Yes	-	-	Yes	Yes	Yes	Yes	Yes	Yes	-	-	Yes	Yes	-	-	-	-
OBJECTED	-	-	-	-	-	-	-	-	-	-	-	-	-	-	-	-	-	-
PENDING	-	-	-	-	-	-	-	-	-	-	-	-	-	-	-	-	-	-
REJECTED	-	-	-	-	-	-	-	-	-	-	-	-	-	-	-	-	-	-
REQUESTED	-	-	-	-		-	-		-		-	-	-		-	-	-	-

^{**} N = New Role, C = Current Role.

16.2 Change Role, TNI or DLF CODE - Bulk Change Tool (BCT)

16.2.1 Introduction

- a. This is a special transaction undertaken by AEMO in limited circumstances, such as when a RoLR Event occurs as it is designed to manage bulk changes of Participant IDs, TNI Codes or DLF Codes.
- b. The BCT can only be used by AEMO.
- c. Section 16.2 covers changes to the following NMI Standing Data items:

LNSP	LR	FRMP
MDP	МРВ	MPC
RP	RoLR	TNI Code
DLF Code	TNI Code 2	

- d. Access rights to the BCT function are restricted and will only be available to a person nominated by NTESMO & AEMO.
- e. When activated, BCT will use a unique Change Reason Code to update the data specified in the BCT request by AEMO.
- f. Upon advice from a Jurisdiction or a Regulator (as applicable) of a ROLR Event, AEMO will utilise the BCT to manage the associated Role changes
- g. When the BCT is used, active Change Requests may be Cancelled.
- h. A BCT following a RoLR Event will change the identity of the Current FRMP in the NMI Master Record to the Participant ID of the Participant that the relevant Regulator has nominated to undertake the RoLR function. (Note the BCT does not use the information specified in the RoLR role against the NMI).
- i. Not used in the NT Procedures
- Notification of a change to the NMI Master Record as in accordance with the Change Request Status Notifications Rules.
- k. Responsibilities for requesting, authorising and implementing use of the BCT will be as per Table 16-C.

Table 16-C Request/Authorise/Implementation Scenarios

Scenario	Request	Authorise	Implement
Mergers & Acquisitions	Participants	NTESMO	AEMO
TNI & DLF Code updates	Participants	NTESMO	AEMO
RoLR Events	Relevant Regulator	NTESMO	AEMO
Any other scenario	Jurisdictions/Participants	NTESMO	AEMO

16.2.2 Conditions Precedent

- a. For all events:
 - i. The NMI exists in MSATS.
 - ii. The Effective Date of the BCT Change Requests shall always be retrospective.
 - iii. The NMI can be any NMI Classification Code.
 - iv. AEMO has agreement on requirements and details from all parties impacted (except for RoLR Event).
 - v. The use of the BCT functionality is not dependant on the provision of any Meter Readings at the effective date.
- b. Rol R Events:

See NEM ROLR Processes

c. Mergers & Acquisitions

The Participant IDs involved must have the same ABN and the same Jurisdictional licences.

16.2.3 Requesting Participant Requirements

Where Table 14-C indicates that a Participant may request the use of the BCT, the requesting Participant must:

- a. Provide at least one data item (data field) for change.
- b. Specify the Start and End Date (if required) for the BCT process.
- c. Ensure that all changing data items are active for the whole of the time period specified for the BCT.
- d. Ensure all impacted Participants are consulted and have provided approval for change to AEMO.
- e. Specify the notifications to be sent out for the BCT process.
- f. Specify the action required to be taken when a conflicting Change Request is found for the NMIs in the BCT process.
- g. Provide the selection criteria for NMIs to be included in the BCT from the following fields:

LNSP	LR	FRMP
MDP	MPB	MPC
RP	RoLR	TNI Code
DLF Code	Post Code	Aggregate Flag
NMI Status Code	NMI Classification Code	Jurisdiction Code
Parent Name (ID or "if null" or "if not null")	Child Name (ID or "if null" or "if not null")	The Tier Status (not required if both the LR and FRMP are provided as selection criteria)
NMI Limit (Maximum number of NMIs to be processed in the run)	Previous BCT Run Identifier (i.e. Change all NMIs in a previous BCT event)	TNI Code 2

h. Nominate at least one of the following information for change via the BCT

LNSP	LR	FRMP
MDP(1)	MPB(1)	MPC(1)
RP	RoLR	TNI Code
DLF Code	TNI Code 2	

Note(1): The requesting Participant must be the MC to nominate the MDP, MPB and MPC Roles.

The requesting Participant may further specify a list of NMIs to be used as part of the selection criteria.

16.2.4 Impacted Participant Requirements

Impacted Participants must:

- a. Provide AEMO acceptance or rejection of the criteria set by the requesting Participant for use with the
- b. Where rejecting the criteria set by the requesting Participant for use with the BCT, provide AEMO a reasonable justification for the rejection.

16.2.5 MDP Requirements

Not used in the NT Procedures.

16.2.6 Timeframe Rules

The BCT can only be used to make Retrospective Changes.

The Timeframe Rules that apply to the appropriate Change Reason Code that would normally have applied will apply to BCT changes.

16.2.7 Objection Rules

Objections are not permitted.

16.2.8 Change Request Status Notification Rules

The Change Request Status Notification Rules are configurable to suit the changes being made. In each case these will need to be specified by the Initiating Participant. For all events, only COM notifications will be provided.

Access to CATS Standing Data 17

Introduction **17.1**

- a. This section provides the obligations and data available for access to CATS Standing Data through MSATS.
- b. There are two different methods of accessing CATS Standing Data:
 - i. CATS Standing Data that is available for NMI Discovery Search; and
 - ii. CATS Standing Data that can be accessed by Participants with a relationship to a NMI.
- c. The entire set of CATS Standing Data and NMI Standing Data for NMI Discovery Search is the specified sub-set of CATS Standing Data identified in Table 17-C - NMI Standing Data Items and CATS Standing Data NMI Discovery Data Access Rules.

17.2 **Participant**

- a. In accordance with Jurisdictional requirements, a Participant may seek access to NMI Standing Data from MSATS as set out in section 17.3.1 for the purpose of identifying the NMI attributes assigned to a connection point or as otherwise permitted by the Jurisdiction.
- b. If agreed with a potential End User, a Participant may seek access to NMI Standing Data from MSATS in accordance with section 17.3.2 for the purpose of identifying the NMI Standing Data assigned to a connection point or as otherwise prescribed by the Jurisdiction.
- c. A Participant may seek access to NMI Standing Data from MSATS in accordance with section 17.3.4 only for the purpose of:
 - i. Identifying the Current FRMP so the End User can be referred to them in order to arrange abolishment of the NMI from MSATS;
 - ii. Identifying the Current FRMP to advise that an error correction transfer (CR 1023 and 1029) will be
 - iii. Identifying the most recent previous FRMP to arrange with them to raise a transfer in order to win back a NMI transferred in error (CR1025).
- d. A Current Participant is provided with access to CATS Standing Data in MSATS in accordance with Table 17-C - NMI Standing Data Items and CATS Standing Data NMI Discovery Data Access Rules.
- e. For the purpose of this section, a reference to a:
 - i. Participant:
 - ii. retailer; or
 - iii. FRMP,

is also a reference to a Customer's Disclosee under section 8.6.2(b1) of the NT NER.

f. A retailer must only perform NMI Discovery Search 3 on any NMIs where the retailer is:

- i. seeking to progress error correction transfers (prior to initiating a CR 1023 and 1029);
- ii. seeking the previous FRMP to win back a NMI won in error (CR 1025); and
- iii. not the FRMP and in receipt of an End User's request for abolishment of a NMI from MSATS.
- g. When initiating NMI Discovery Search 3, a retailer must ensure:
 - i. When using the reason code of TRI (Transferred In Error), they are the Current FRMP or the most recent previous FRMP for a given NMI. (This applies where the Current FRMP needs to request a retailer to transfer back a NMI transferred in error or the most recent previous FRMP has identified another retailer has transferred the NMI in error and is seeking to transfer it back.)
 - ii. When using the reason code of NNS (New NMI Setup Error see Table 17-B), the NMI was created in the past 130 business days from the NMI Discovery Search 3 date.
- - i. only carry out an MC Standing Data Search on NMIs where they are the Current MC;
- i. The LNSP must:
 - i. Only carry out a NMI Discovery Search 1 on any NMIs where they are the Current LNSP.
 - ii. Only perform NMI Discovery Search 1 within its local area for the purpose of responding to a request from a retailer to assist in the resolution of a NMI Standing Data problem, or to perform quality checks of its data within MSATS.
 - iii. Only carry out a NMI Discovery Search 2 on any NMIs where they are the Current LNSP.
 - iv. Only perform NMI Discovery Search 2 activity within its local area for the purpose of responding to a request from a retailer to assist in the resolution of a NMI Standing Data problem, or to perform quality checks of its data within MSATS.
- i. Not used in the NT Procedures

Request a NMI Discovery Search

- a. The following access to CATS Standing Data is available to a Participant in MSATS:
 - i. NMI Discovery Search 1
 - Identifies the NMI characters that have been assigned to an End User's connection point, as described in section 17.3.1.
 - ii. NMI Discovery Search 2 NMI Standing Data
 - Identifies the NMI Standing data that has been assigned to the End User's connection point and is available for release in accordance with NMI Standing Data Access Rules, as provided in section
 - iii. CATS Standing Data
 - CATS Standing Data Access Rules are contained in section 17.3.3.
 - iv. NMI Discovery Search 3 NMI Standing Data.

Used by retailers to progress error correction CRs, identify the previous FRMP, or for seeking agreement to the raising of a retrospective align with meter read transfers.

17.2.1 NMI Discovery Search 1 – NMI Search Rules

- a. The available NMI search options are:
 - i. DPID;
 - ii. Meter Serial ID; and
 - iii. Address (without DPID).
- b. If a match occurs, MSATS will return to the Participant the data contained in <u>Table 17-C NMI Standing Data Items and CATS Standing Data NMI Discovery Data Access Rules.</u> No other information will be provided.
- c. The NMI Search Rules are shown in Table 17-A.

Table 17-A NMI Search Rules

Role	DPID	Meter Serial ID	NMI Address	Address returned in Stage 1	Number of Records Returned if Multiple Match
FRMP LNSP	Yes	Yes	Yes	Yes	99

17.2.2 NMI Discovery Search 2 - NMI Standing Data Access Rules

This section <u>17.3.2</u> specifies the NMI Standing Data that is available to retailers and NSPs which do not have the consent of an End User.

The NMI Standing Data items that would be returned to a FRMP or LNSP in all Jurisdictions on a successful data access request are specified in Table 17-C - NMI Standing Data Items and CATS Standing Data NMI Discovery Data Access Rules. Further details of each data item can be found in the MSATS standing data tables from the "Standing Data for MSATS" document.

17.2.3 CATS Standing Data Access Rules

The CATS Standing Data Access Rules specify which items of CATS Standing Data may be accessed by which Role within each Jurisdiction.

The CATS Standing Data Access Rules are shown in <u>Table 17-C – NMI Standing Data Items and CATS Standing Data NMI Discovery Data Access Rules.</u>

17.2.4 NMI Discovery Search 3 – NMI Standing Data Access Rules

The CATS Standing Data Access Rules specify which items of CATS Standing Data may be accessed by which Role within each Jurisdiction.

The valid standing data items that would be returned to the initiating Role in all Jurisdictions on a successful data access request are specified in Table 17-B.

Table 17-B NMI Standing Data Items returned in all Jurisdictions for a Search 3 Search Request per Reason

Reason code	Description	MSATS Name of the data item returned	Description of data item returned on a successful request
	All	NMI	A 10 digit national metering identifier.
NNS	New NMI Setup Error	FRMP	Up to 10 character code representing the identity of the Current FRMP.
OTR	Other Transfer Error	FRMP	Up to 10 character code representing the identity of the Current FRMP.
SAB	Site Abolishment	FRMP, Start Date	Up to 10 character code representing the identity of the Current FRMP. Start Date of the Current FRMP record.
TRI	Transferred In Error	FRMP, Start Date	Up to 10 character code representing the identity of the Current FRMP. Start Date of the Current FRMP record.
Reason code	Description	MSATS Name of the data item returned	Description of data item returned on a successful request
TRI	Transferred In Error	FRMP, End Date	Up to 10 character code representing the identity of the most recent previous FRMP. End Date of the most recent previous FRMP record.

Table 17-C NMI Standing Data Items and CATS Standing Data NMI Discovery Data Access Rules

Data Item	Description	on				Sta	nding C	ata Ac	cess Ri	ghts				NN	/II Dis	covery	
		Jurisdiction	DRSP	FRMP	ENLR	LNSP	MDP	MPB	MPC	RP	RoLR	NEMM	NSP2	Search 1	Search 2	Search 3 MC Search	
MSATS Standing Data Table:	NMI DATA (CATS_NMI_DATA)																
AggFlag	A flag that may be used for the transition from MAS to MSATS. This field is used by MDM to determine which settlement reports data goes into, that is whether it should be aggregated or not. Can be a Υ or Υ o	ALL	-	Yes	-	Yes	Yes	Yes	-	Yes	-	Yes	-	-	-		
BuildingName	The full name used to identify the physical building or property as part of its location.	ALL	-	Yes	-	Yes	Yes	Yes	Yes	Yes	-	Yes	-	Yes*	Yes	Yes	s
BuildingName2	The secondary building or property name within a complex site.	ALL	Yes	Yes	Yes	Yes	Yes	Yes	Yes	Yes	-	Yes	Yes				_
ConnectionConfiguration	Two-character code to denote information about the configuration of the connection point.	ALL	-	Yes	-	Yes	Yes	Yes	Yes	Yes	-	Yes	-	Yes	Yes	Yes	s
Customer Classification Code	A code that defines the End User class in over-riding Jurisdictional instruments. (see section 4.10.1)	ALL	-	Yes	-	Yes	Yes	Yes	Yes	Yes	-	Yes	-	Yes*	Yes	Yes	s
Customer Threshold Code (CustomerThreshold Code)	A code that defines the consumption threshold as defined in over-riding Jurisdictional instruments. (see section 4.10.2)	ALL	-	Yes	-	Yes	Yes	Yes	Yes	Yes	-	Yes	-	Yes*	Yes	Yes	s
DLF Code (DLFCode)	DLF Code used to indicate the DLF value for the given NMI.	ALL	-	Yes	-	Yes	Yes	Yes	-	Yes	-	Yes	-	-	Yes	Yes	s
DPID	Delivery point identifier – the numeric descriptor for a postal delivery point which is equal to a physical address.	ALL	-	Yes	-	Yes	Yes	Yes	Yes	Yes	-	Yes	-	Yes*	Yes	-	_

Data Item	Description	ion				Sta	nding [Data Ac	cess Ri	ghts				NI	MI Dis	cover	У
		Jurisdiction	DRSP	FRMP	ENLR	LNSP	MDP	MPB	MPC	RP	RoLR	NEMM	NSP2	Search 1	Search 2	Search 3	MC Search
DPNumber	Not used in the NT Procedures	ALL	-	Yes	-	Yes	Yes	Yes	Yes	Yes	-	Yes	-	Yes	Yes	_	Yes
Child Name (EmbNetChild)	The embedded network identifier code is used to identify which embedded network this Child NMI is part of. (If on a NMI record this field is not populated, it is assumed the NMI is not the Child NMI of any other Parent NMI.)	ALL	-	Yes	-	Yes	Yes	Yes	Yes	Yes	-	Yes	-	Yes*	Yes	_	-
Defect flag	A flag that identifies a defect at site which prevents a metering upgrade	ALL	-	Yes	-	Yes	-	Yes	-	Yes	-	Yes	-	-	-		-
Originating MC	The MC that raised the defect flag	ALL	-	Yes	-	Yes	-	Yes	-	Yes		Yes	-	-	-	_	-
Defect Type	A defect within the end users' housing of the metering installation or electricial wiring connected to the meter installation which prevents repair or replacement of a legacy meter	ALL	-	Yes	-	Yes	-	Yes	-	Yes	-	Yes	-	-	-	=	-
Parent Name (EmbNetParent)	The embedded network identifier code is used to identify which embedded network this NMI is the 'parent of'. (If on a NMI record this field is not populated, it is assumed the NMI is not the parent of any other NMI.)	ALL	-	Yes	-	Yes	Yes	Yes	Yes	Yes	-	Yes	Yes	Yes*	Yes		-
Feeder Class	To provide a 15 character long field in varchar format for logical grouping of NMIs based on a DNSP's distribution feeder.	ALL	-	Yes	-	Yes	-	-	-	Yes	-	Yes	-	Yes*	Yes	-	-
FlatNumber	Specification of the number of the flat or unit which is a separately identifiable portion within a building/complex.	ALL	-	Yes	-	Yes	Yes	Yes	Yes	Yes	-	Yes	-	Yes*	Yes	-	Yes
FlatType	Specification of the type of flat or unit which is a separately identifiable portion within a building/complex. Values permitted include: APT, CTGE, DUP, FY, F, HSE, KSK, MSNT, MB, OFF, PTHS, RM, SHED, SHOP, SITE, SL, STU, SE, TNHS, U, VLLA, WARD, WE.	ALL	-	Yes	-	Yes	Yes	Yes	Yes	Yes	-	Yes	-	Yes*	Yes	_	Yes
FloorNumber	Floor Number is used to identify the floor or level of a multi-storey building/complex.	ALL	-	Yes	-	Yes	Yes	Yes	Yes	Yes	-	Yes	-	Yes*	Yes	_	Yes
FloorType	Floor Type is used to identify the floor or level of a multi-storey building/complex. Values permitted include: B, FL, G, L, LG, M, UG.	ALL	-	Yes	-	Yes	Yes	Yes	Yes	Yes	-	Yes	-	Yes*	Yes	_	Yes

Data Item	Description	ion				Sta	nding D	ata Ac	cess Ri	ghts				NI	⁄II Dis	covery	′
		Jurisdiction	DRSP	FRMP	ENLR	LNSP	MDP	MPB	MPC	RP	RoLR	NEMM	NSP2	Search 1	Search 2	Search 3	MC Search
GNAFPID	The Geocoded National Address File (G-NAF) Persistent Identifier (PID) for a given address.	ALL	-	Yes	-	Yes	Yes	Yes	Yes	Yes	-	Yes	-	Yes	Yes	,	Yes
HouseNum	The numeric reference of a house or property. Specifically the house number.	ALL	-	Yes	-	Yes	Yes	Yes	Yes	Yes	-	Yes	-	Yes*	Yes	,	Yes
HouseNum Suffix	The numeric reference of a house or property. Specifically the single character identifying the house number suffix.	ALL	-	Yes	-	Yes	Yes	Yes	Yes	Yes	-	Yes	-	Yes*	Yes	,	Yes
HouseNumTo	The numeric reference of a house or property for scenarios where the address is similar to 4-10 Smith St.	ALL	-	Yes	-	Yes	Yes	Yes	Yes	Yes	-	Yes	-	Yes*	Yes	,	Yes
HouseNumToSuffix	The numeric reference of a house or property. Specifically the single character identifying the house number suffix to for scenarios where the address is similar to 4A-4B Smith St.	ALL	Yes	Yes	Yes	Yes	Yes	Yes	Yes	Yes	-	Yes	Yes	Yes	Yes	,	Yes
Jurisdiction Code	Jurisdiction Code to which the NMI belongs.	ALL	-	Yes	-	Yes	Yes	Yes	Yes	Yes	-	Yes	-	-	Yes	,	Yes
Last Consumer Change Date	The date a consumer starts or ends as the account holder for a premises	ALL	-	Yes	-	Yes	Yes	Yes	-	Yes	-	Yes	-	-	_	_	_
LMRP	The last day a legacy meter scheduled for an approved LMRP is to be replaced	ALL	-	Yes	-	Yes	Yes	Yes	-	Yes	-	Yes	-	-	-		-
Locality	The full name of the general locality containing the specific address.	ALL	-	Yes	-	Yes	Yes	Yes	Yes	Yes	-	Yes	-	Yes*	Yes	`	Yes
Location Descriptor	A general field to capture various references to address locations alongside another physical location.	ALL	-	Yes	-	Yes	Yes	Yes	Yes	Yes	-	Yes	-	Yes*	Yes	,	Yes
Lot Number	The lot reference number allocated to an address prior to street numbering.	ALL	-	Yes	-	Yes	Yes	Yes	Yes	Yes	-	Yes	-	Yes*	Yes	,	Yes
Meter Malfunction Exemption Number	Not used in the NT Procedures	ALL	-	Yes	-	Yes	Yes	Yes	Yes	Yes	-	Yes	-	Yes	Yes	,	Yes
Meter Malfunction Exemption Expiry Date	Not used in the NT Procedures	ALL	-	Yes	-	Yes	Yes	Yes	Yes	Yes	-	Yes	-	Yes	Yes	,	Yes
NMI	National Meter Identifier – unique identification for each connection point.	ALL	-	Yes	-	Yes	Yes	Yes	Yes	Yes	Yes	Yes	-	Yes	Yes	,	Yes
NMI Checksum	A single digit number used to validate the NMI supplied to MSATS	All	-	Yes	-	Yes	-	-	-	Yes	-	Yes	-	-	Yes	,	Yes

Data Item	Description	ion				Sta	nding [Oata Ac	cess Ri	ghts				NI	/II Dis	covery	
		Jurisdiction	DRSP	FRMP	ENLR	LNSP	MDP	MPB	MPC	RP	RoLR	NEMM	NSP2	Search 1	Search 2	Search 3	IVIC search
NMI Classification Code	A code that identifies, on a Jurisdiction basis, the magnitude of the power consumed, eg small or large. (see section 4.9)	ALL	-	Yes	-	Yes	Yes	Yes	Yes	Yes	-	Yes	-	-	Yes	Ye	es
NMI Status Code (NMIStatusCode)	Code used to indicate the status of the NMI, i.e. active, de-energised, extinct. (See section 4.11)	ALL	-	Yes	-	Yes	Yes	Yes	Yes	Yes	-	Yes	-	-	Yes	Yo	es
Postcode	The numeric descriptor for a postal delivery area, aligned with locality, suburb or place.	ALL	-	Yes	-	Yes	Yes	Yes	Yes	Yes	-	Yes	-	Yes*	Yes	Y	es
SectionNumber	A section number corresponds to a reference that contributes to defining the legal boundaries of a plot of land in NSW and ACT.	ALL	-	Yes	-	Yes	Yes	Yes	Yes	Yes	-	Yes	-	Yes	Yes	Ye	es
SharedIsolationPointFlag	A flag (Yes, No, Isolated or Unknown) to indicate the Shared Fuse Arrangement for the <i>metering installation</i> . Valid values are Y, N, I or U, e.g. "Y" indicates that a shared fuse is present.	ALL	-	Yes	-	Yes	Yes	Yes	Yes	Yes	-	Yes	-	Yes	Yes	Ye	es
State	Defined State or Territory abbreviation. Values permitted include: AAT, ACT, NSW, NT, QLD, SA, TAS, VIC, WA.	ALL	-	Yes	-	Yes	Yes	Yes	Yes	Yes	-	Yes	-	Yes*	Yes	Ye	es
StreetName	Records the thoroughfare name.	ALL	-	Yes	-	Yes	Yes	Yes	Yes	Yes	-	Yes	-	Yes*	Yes	Y	es
StreetSuffix	Records any street suffixes. Values permitted include: CN, E, EX, OR, N, NE, NW, S, SE, SW, UP, W	ALL	-	Yes	-	Yes	Yes	Yes	Yes	Yes	-	Yes	-	Yes*	Yes	Y	es
StreetType	Records the street type abbreviation. Available abbreviations are listed in AS4590.	ALL	-	Yes	-	Yes	Yes	Yes	Yes	Yes	-	Yes	-	Yes*	Yes	Ye	es
TNI Code (TNICode)	Transmission Node Identifier. Identifies a transmission network connection point.	ALL	-	Yes	-	Yes	Yes	Yes	-	Yes	-	Yes	-	-	Yes	Y	es
TNI Code 2 (TNICode2)	Not used in the NT Procedures	ALL	Yes	Yes	Yes	Yes	Yes	Yes	-	Yes	-	Yes	-	-	Yes	Ye	es

Data Item	Description	uo				s	tanding	Data Acc	ess Righ	ts				I	NMI Di	scover	У
		Jurisdiction	DRSP	FRMP	ENLR	LNSP	MDP	MPB	MPC	RP	RoLR	NEMM	NSP2	Search 1	Search 2	Search 3	MC Search
MSATS St	anding Data Table: PARTICIPANT RELATIONS (CATS_NMI_PARTICIPANT_RELATI	ONS)															
FRMP	Financially Responsible Market Participant, e.g. Current Retailer.	ALL	-	Yes	-	Yes	Yes	Yes	-	Yes	-	Yes	-	-	-	Yes	Yes
LNSP	Current Local Network Service Provider (or ENM for a child connection point).	ALL	-	Yes	-	Yes	Yes	Yes	Yes	Yes	Yes	Yes	-	Yes	Yes	-	Yes
LR	Current local retailer.	ALL	-	Yes	-	Yes	Yes	Yes	-	Yes	-	Yes	-	-	-	_	Yes
MDP	Current MDP – Category D.	ALL	-	Yes	-	Yes	Yes	Yes	Yes	Yes	-	Yes	-	-	Yes	-	Yes
MPB	Current MP – Category B.	ALL	-	Yes	-	Yes	Yes	Yes	Yes	Yes	-	Yes	-	-	Yes	-	Yes
MPC	Current MDP – Category C.	ALL	-	Yes	-	Yes	Yes	Yes	Yes	Yes	-	Yes	-	-	Yes	-	Yes
NEMM	Not used in the NT Procedures	ALL	-	Yes	-	Yes	Yes	Yes	Yes	Yes	-	Yes	-	-	-	-	-
ROLR	Current Retailer of Last Resort	ALL	-	Yes	-	Yes	Yes	Yes	-	Yes	Yes	Yes	-	-	Yes	-	Yes
RP	Current Metering Coordinator	ALL	Yes	Yes	-	Yes	Yes	Yes	Yes	Yes	-	Yes	-	-	Yes	-	Yes
NSP2	Not used in the NT Procedures	ALL	-	-	-	Yes	Yes	-	-	Yes	-	Yes	-	-	-	-	-
DRSP	Not used in the NT Procedures	ALL	-	Yes	-	-	Yes	Yes	-	-	Yes	-	-	-	Yes	-	Yes

Data Item	Description	_				St	anding [Data Ac	ess Righ	its					NMI D	iscovery	
		Jurisdiction	DRSP	FRMP	ENLR	LNSP	MDP	MPB	MPC	g.	RoLR	NEMM	NSP2	Search 1	Search 2	Search 3	MCSearch
MSATS Standing Data Table: METER	REGISTER (CATS_METER_REGISTER)																
CurrentTransformerLocation	The location of the current transformer at the site.	ALL	-	Yes	-	Yes	Yes	Yes	Yes	Yes	-	Yes	-	-	-		-
CurrentTransformerType	Indicates whether the current transformer at the metering installation is single phase or three phase.	ALL	-	Yes	-	Yes	Yes	Yes	Yes	Yes	-	Yes	-	-	-]	-
CurrentTransformerRatioAvailable	The available ratio of the current transformer at the metering installation.	ALL	-	Yes	-	Yes	Yes	Yes	Yes	Yes	-	Yes	-	-	-]	-
CurrentTransformerRatioConnected	The connected ratio of the current transformer at the metering installation.	ALL	-	Yes	-	Yes	Yes	Yes	Yes	Yes	-	Yes	-	-	-	1	-
CurrentTransformerAccuracyClass	The accuracy class of the current transformer at the metering installation.	ALL	-	Yes	-	Yes	Yes	Yes	Yes	Yes	-	Yes	-	-	-)	-
CurrentTransformerTest	Type of test performed on metering installation with Current Transformer	ALL	-	Yes	-	Yes	Yes	Yes	Yes	Yes	-	Yes	-	-	-]	-
CurrentTransformerTestDate	A date that represents actual test date for metering installations with Current Transformer tested or date represents family expiry date for those included in an approved sample plan.	ALL	-	Yes	-	Yes	Yes	Yes	Yes	Yes	-	Yes	-	-	-	1	-

Data Item	Description	_				St	anding I	Data Acc	ess Righ	nts				·	NMI Di	scovery	
		Jurisdiction	DRSP	FRMP	ENLR	INSP	MDP	MPB	MPC	RP	RoLR	NEMM	NSP2	Search 1	Search 2	Search 3	MCSearch
GPSCoordinatesLat	GPS Coordinates Latitude is the angular measurement North or South of the equator in decimal degrees (up to 7 decimal places). Angles South of the equator will be represented as negative values. E.g37.8886755. It is the latitude of the metering installation and not of the site.	ALL	-	Yes	-	Yes	Yes	Yes	Yes	Yes	-	Yes	-	-	Yes		Yes
GPSCoordinatesLong	GPS Coordinates Longitude is the angular measurement East or West of the prime meridian in decimal degrees (up to 7 decimal places). Angles East of the Prime Meridian (e.g. Australia) will be represented as positive values. E.g. +145.1410361. It is the longitude of the metering installation and not of the site.	ALL	-	Yes	-	Yes	Yes	Yes	Yes	Yes	-	Yes	-	-	Yes	I	Yes
LastTestDate	Last date on which the <i>meter</i> was tested.	ALL	-	Yes	-	-	Yes	Yes	Yes	Yes	-	Yes	-	-	-		-
MeterHazard	Code or text indicating any dangerous conditions that may have been identified at the Site.	ALL	-	Yes	-	Yes	Yes	Yes	Yes	Yes	-	Yes	-	-	-		-
Metering Installation Type Code (MeterInstall Code)	The Metering Installation Type Code indicates whether or not the <i>meter</i> has to be manually read. This may affects the transfer transaction process.(see section 4.12)	ALL	-	Yes	-	Yes	Yes	Yes	Yes	Yes	-	Yes	-	-	Yes		Yes
MeterLocation	Code or text indicating where the meter is physically located at the premises.	ALL	-	Yes	-	Yes	Yes	Yes	Yes	Yes	-	Yes	-	-	-		-

Data Item	Description	_	Standing Data Access Rights												NMI Discovery				
		Jurisdiction	DRSP	FRMP	ENLR	INSP	MDP	MPB	MPC	RP	RoLR	NEMM	NSP2	Search 1	Search 2	Search 3	MCSearch		
Meter Manufacturer	The manufacturer code for the <i>meter</i> .	ALL	-	Yes	-	-	Yes	Yes	Yes	Yes	-	Yes	-	- -	-		-		
MeterModel	The manufacturer's model number for the meter.	ALL	-	Yes	-	-	Yes	Yes	Yes	Yes	-	Yes	-	-	-	1	-		
Meter Read Type (ReadTypeCode)	Code indicating how the <i>meter</i> is read Refer to "Standing data for MSATS - ReadTypeCode' document for further details.	ALL	-	Yes	-	Yes	Yes	Yes	Yes	Yes	-	Yes	-	-	Yes	1	-		
Meter Serial ID (MeterSerial)	The serial number that uniquely identifies a <i>meter</i> for a given <i>NMI</i> .	ALL	-	Yes	-	Yes	Yes	Yes	Yes	Yes	-	Yes	-	-	Yes	Ì	Yes		
Meter Register Status Code (MeterStatus)	Code used to indicate the status of the <i>meter</i> .	ALL	-	Yes	-	Yes	Yes	Yes	Yes	Yes	-	Yes	-	-	Yes]	-		
MeterUse	Code indicating revenue <i>meter, check meter, load</i> research, etc. This will state PREPAID in the instance where a NT site has a pre-paid meter.	ALL	-	Yes	-	Yes	Yes	Yes	Yes	Yes	-	Yes	-	-	-	Į	-		
Next Scheduled Read Date (NextSchRead Date)	Indicates the NSRD for the <i>meter</i> if a reading is required.	ALL	-	Yes	-	Yes	Yes	Yes	Yes	Yes	-	Yes	-	-	Yes]	Yes		
TestResult	The result from the test performed on the date indicated in the LastTestDate field.	ALL	-	Yes	-	-	Yes	Yes	Yes	Yes	-	Yes	-	-	-	1	-		

Data Item	Item Description						NMI Discovery										
		Jurisdiction	DRSP	FRMP	ENLR	LNSP	MDP	MPB	MPC	RP	RoLR	NEMM	NSP2	Search 1	Search 2	Search 3	MCSearch
VoltageTransformerLocation	The location of the voltage transformer at the site.	ALL	-	Yes		Yes	Yes	Yes	Yes	Yes	-	Yes	-	-	-		-
VoltageTransformerType	Indicates whether the voltage transformer at the metering installation is single phase or three phase.	ALL	-	Yes	-	Yes	Yes	Yes	Yes	Yes	-	Yes	-	-	-		-
VoltageTransformerRatio	The available or connected ratio of the voltage transformer at the metering installation.	ALL	-	Yes	-	Yes	Yes	Yes	Yes	Yes	-	Yes	-	-	-		-
VoltageTransformerAccuracyClass	The accuracy class of the voltage transformer at the metering installation.	ALL	-	Yes	-	Yes	Yes	Yes	Yes	Yes	-	Yes	-	-	-		-
VoltageTransformerTest	Type of test performed on metering installation with Voltage Transformer	ALL	-	Yes	-	Yes	Yes	Yes	Yes	Yes	-	Yes	-	-	-		-
VoltageTransformerTestDate	A date that represents actual test date for metering installations with Voltage Transformer tested or date represents family expiry date for those included in an approved sample plan.	ALL	-	Yes	-	Yes	Yes	Yes	Yes	Yes	-	Yes	-	-	-		-

Data Item	Description					S	tanding	Data Acc	ess Righ	ts				NMI Discovery				
		Jurisdiction	DRSP	FRMP	ENLR	INSP	MDP	MPB	MPC	RP	RoLR	NEMM	NSP2 (N/A)	Search 1	Search 2	Search 3	MC Search	
MSATS Standing Data Tab	le: REGISTER ID (CATS_REGISTER_IDENTIFIER)																	
Actual/Cumulative Indicator (ActCumInd)	Actual/Subtractive indicator. Actual implies volume of energy actually metered between two dates. Cumulative indicates a Meter Reading for a specific date. A second Meter Reading is required to determine the consumption between those two dates.	ALL	-	Yes	-	Yes	Yes	Yes	Yes	Yes	-	Yes		-	Yes		-	
Controlled Load	Indicates whether the energy recorded by this register is created under a Controlled Load regime.	ALL	-	Yes	-	Yes	Yes	Yes	Yes	Yes	-	Yes		-	Yes	· -	Yes	
DialFormat	Describes the register display format. First number is the number of digits to the left of the decimal place, and the second number is the number of digits to the right of the decimal place.	ALL	-	Yes	-	Yes	Yes	Yes	Yes	Yes	-	Yes		-	Yes		-	
Multiplier	Multiplier required to take a register value and turn it into a value representing billable energy.	ALL	-	Yes	-	Yes	Yes	Yes	Yes	Yes	-	Yes		-	Yes		Yes	
Network Tariff Code (NetworkTariff Code)	A code that identifies the Network Tariff. It is a code obligation for the LNSP to publish the meaning of these codes elsewhere (e.g. on the Internet).	ALL	-	Yes	-	Yes	Yes	Yes	Yes	Yes	-	Yes		-	Yes		Yes	
Network Tariff Code Additional Information (NTAddInfo)	Contains additional explanatory information about the Network Tariff if the code alone is not a sufficient explanation.	ALL	-	Yes	-	Yes	Yes	Yes	Yes	Yes	-	Yes		-	Yes		-	
RegisterId	The identifier which uniquely identifies this register.	ALL	-	Yes	-	Yes	Yes	Yes	Yes	Yes	-	Yes		-	Yes		Yes	
Register Identifier Status Code (RegisterId Status)	A code to indicate whether or not the register is active.	ALL	-	Yes	-	Yes	Yes	Yes	Yes	Yes	-	Yes		-	Yes	· -	Yes	

Data Item	Description		Standing Data Access Rights											NMI Discovery				
		Jurisdiction	DRSP	FRMP	ENLR	LNSP	MDP	MPB	MPC	RP	ROLR	NEMM	NSP2 (N/A)	Search 1	Search 2	Search 3	MC Search	
Suffix	The suffix on the CATS_NMI_ Datastream table to which energy measured on this register contributes.	ALL	-	Yes	-	Yes	Yes	Yes	Yes	Yes	-	Yes		-	Yes		-	
TimeOfDay	A code that indicates the time validity of the register's contents.	ALL	-	Yes	-	Yes	Yes	Yes	Yes	Yes	-	Yes		-	Yes		Yes	
UnitOfMeasure	A code to identify the unit of measure for the data held in this register.	ALL	-	Yes	-	Yes	Yes	Yes	Yes	Yes	-	Yes		-	Yes		Yes	

Data Item	Description	_	Standing Data Access Rights													NMI Discovery				
		Jurisdiction	DRSP (N/A)	FRIMP	ENLR (N/A)	INSP	MDP	MPB	MPC	RP	RoLR	NEMM	NSP2	Search 1	Search 2	Search 3	MC Search			
MSATS Standing Data Table: NMI DATASTREAM (CATS_NMI_DATA_STREAM)																				
ADL (AverageDailyLoad)	Not used in the NT Procedures	ALL	Yes	Yes	Yes	Yes	Yes	Yes	-	Yes	-	Yes	Yes	-	Yes		Yes			
DataStream Type	Not used in the NT Procedures	ALL	Yes	Yes	Yes	Yes	Yes	Yes	Yes	Yes	-	Yes	Yes	-	Yes		Yes			
ProfileName	Not used in the NT Procedures	ALL	Yes	Yes	Yes	Yes	Yes	Yes	-	Yes	-	Yes	Yes	-	Yes		-			
Datastream Status Code	Not used in the NT Procedures	ALL	Yes	Yes	Yes	Yes	Yes	Yes	Yes	Yes	-	Yes	Yes	-	Yes		Yes			
Suffix	Not used in the NT Procedures	ALL	Yes	Yes	Yes	Yes	Yes	Yes	Yes	Yes	-	Yes	Yes	-	-		-			

Data Item	Description	tion		Standing Data Access Rights												NMI Discovery					
		Jurisdiction	DRSP	FRMP	ENLR	LNSP	MDP	MPB	MPC	g.	RoLR	NEMM	NSP2	Search 1	Search 2	Search 3	MC Search				
MSATS Metering Data																					
Previous Read Dates	Not used in the NT Procedures																				
Previous Read Quality Flag	Not used in the NT Procedures	-																			

^{*} Only if "Address returned in stage 1" is turned on

MSATS Procedure

Contact

Power and Water – 1800 245 092 from 8am to 5pm weekdays.

Market Operator – 08 8985 8566

Email: market.operator@powerwater.com.au

NTESMO

NTESMO